

Solvency II Practical Review Working Party GIRO 2018

Amrita Pattni, Guy Carpenter (Chair) Shreyas Shah, KPMG LLP Susan Yang, Tesco Underwriting Ltd

26 October 2018

Agenda

- Introduction
- Pillar 3 Reporting: Recap
- Survey Results
- Proposed Solutions
- Conclusion

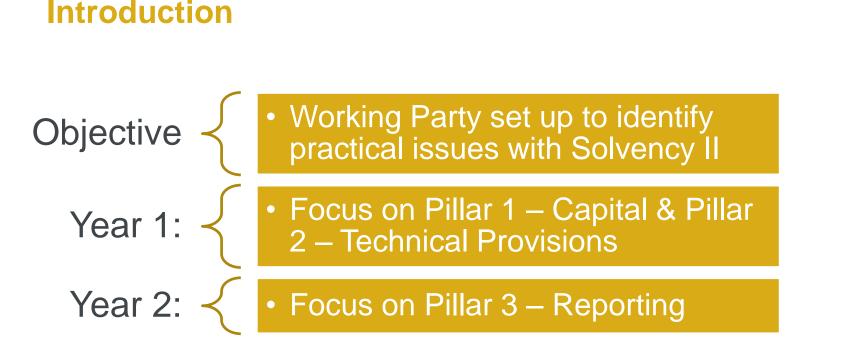




and Faculty of Actuaries

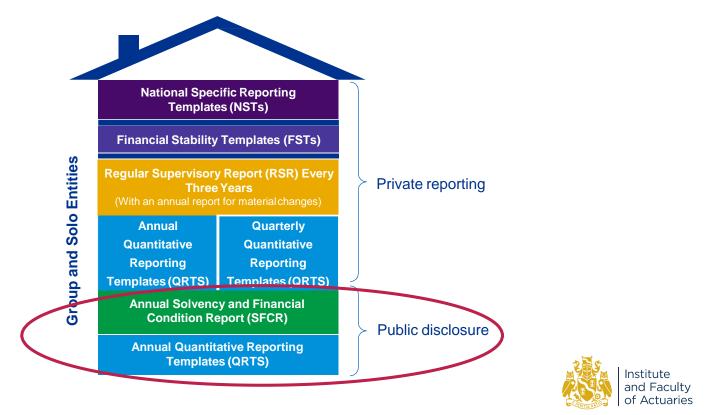
Pillar 3 Recap







Pillar 3 Reporting: Recap



Pillar 3 Reporting: Recap

- Pillar 3 covers both quantitative and qualitative requirements including:
 - Quantitative Reporting Templates (QRTs) submitted both annually and quarterly, with the annual requirements being more onerous.
 - Solvency and Financial Condition Report (SFCR) highlights an insurer's business strategy, solvency and risk exposures. Submitted annually and disclosed publicly.
 - Regular Supervisory Report (RSR) submitted privately to the regulator every three years, with annual updates in the intervening years.
- Pillar 3 has tight reporting deadlines as shown below:



Annual Reporting

Solvency and Financial Condition Report (SFCR) – Public disclosure Regular Supervisory Report (RSR) – Public reporting to PRA)

Published on company website

Private submission to PRA

Certain elements are audited

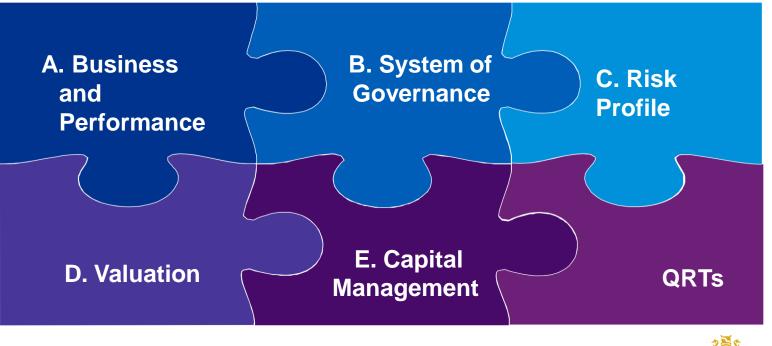
Unaudited

Submitted in PDF, including QRTs Not subject to validation checks on submission RSR submitted in PDF QRTs submitted as XBRL and subject to validation



Institute and Faculty of Actuaries

Pillar 3 reporting: SFCR components





Institute and Faculty of Actuaries

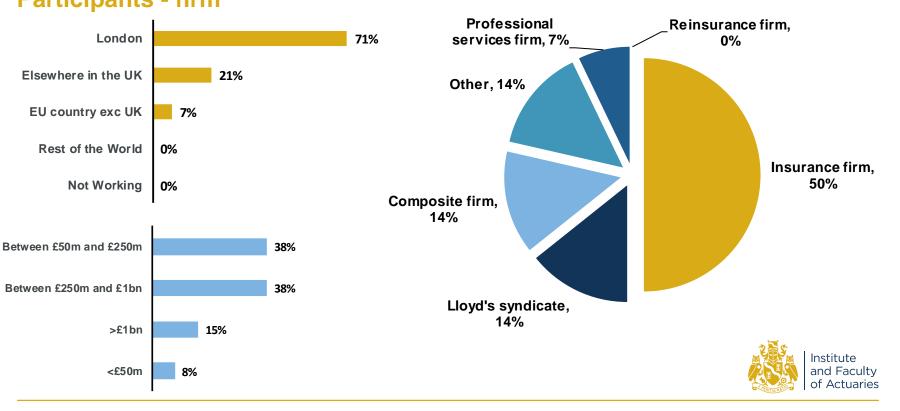


and Faculty of Actuaries

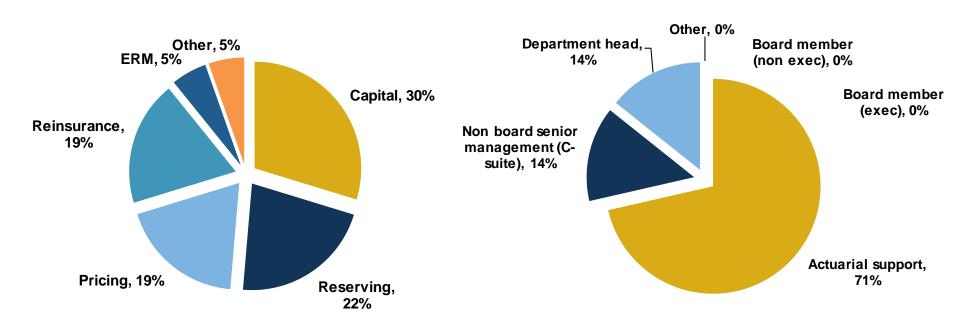
Survey Results

26 October 2018

Survey Results Participants - firm



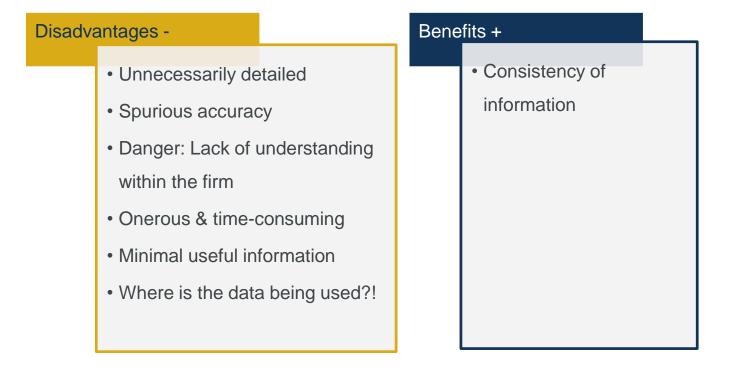
Survey Results Participants - role



UI ACLUARIES

Survey Results

Benefits and disadvantages of regulatory reporting





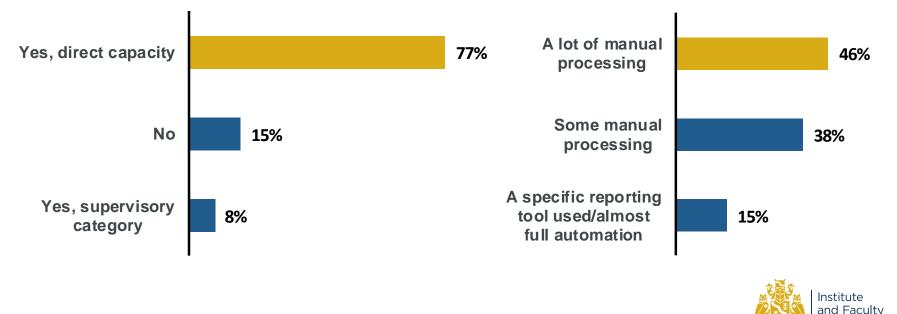
Survey Results

Benefits and disadvantages of regulatory reporting

Main benefit is consistency of information supplied however, the granularity of the disclosure requirements and the volume of reporting is far too great . Requirements for reconciliations to the cent/pence are unreasonable.	Reporting is onerous, time-consuming, overly detailed and with increasingly challenging timescales. There appears to be very limited benefit to much of the reporting.
Very onerous filling out of forms, particularly at opening for 2016 YE. Shortening timelines is challenging. Most are not public anyway, not clear where all this data is going to get used.	I think that the complexity of Pillar 3 reporting creates a danger that too few people in an organisation will really understand what is being submitted . It encourages actuaries and finance teams to get bogged down in detail and spend less time looking at the big picture.
The publicly available reports are almost of no use when compared with the pre-Solvency II PRA/FSA returns . Those gave details by line of business and gave details of reinsurance. Solvency II reporting gives minimal useful information .	Regulators require relatively detailed reporting to dispense their responsibilities. However, information required should be proportionate and useful to the regulator rather than a 'wish list' concocted by EU bureaucrats which has resulted in huge amounts of complex information being produced which is of no value to companies or regulators.
Reporting to the penny leads to spurious reporting to the nearest 100k would be more to granularity of information is far too onerous	than sufficient. Also the level of

Survey Results Quantitative reporting template

Have you prepared QRTs before?



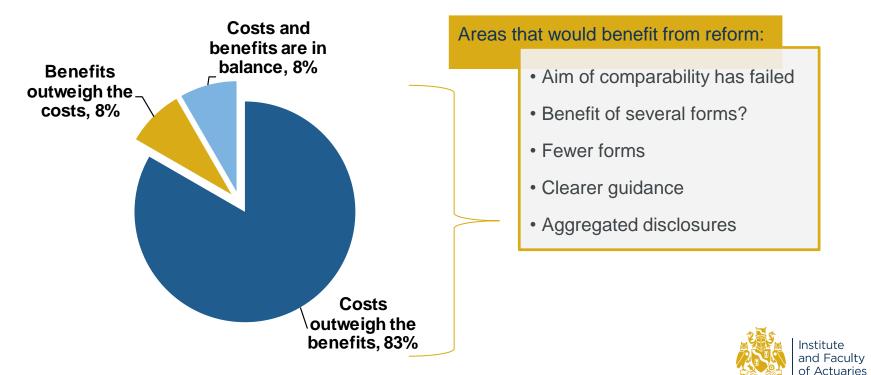
Level of automation in producing QRTs?

26 October 2018

of Actuaries

Survey Results

Quantitative reporting template – benefits vs. cost implication



Survey Results

Quantitative reporting template – benefits vs. cost implication

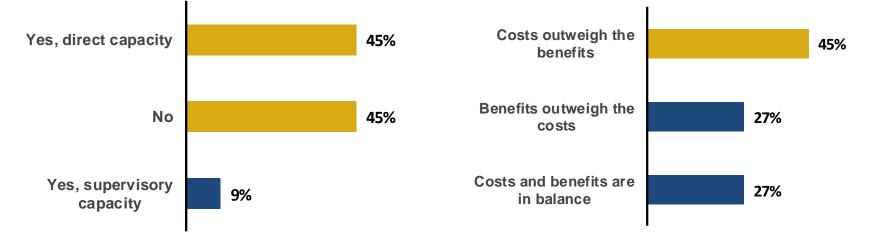
The aim of comparability has failed and therefore the costs outweigh any perceived benefits.	More aggregated disclosures around investments, look through, derivatives. Analysis of change forms (s29) are unclear and unhelpful.
It is unclear what the benefit of several of the forms is the forms showing the change since the previous year end a hard to interpret. The same information is asked for on many forms but in different ways. Given market practice calculate UK GAAP reserves and convert to Sii, it would be m effective to align the reporting with that approach.	are guidance guidance guidance
Historic triangle analysis	a at such a high level not sure this adds much. particularly onerous to produce and reconcile / the IFRS views presented in annual reports.



Survey Results Solvency and Financial Condition Report

Have you prepared SFCRs before?

Costs vs. benefit of SFCRs?





Survey Results Solvency and Financial Condition Report

The information contained in the report is not interesting to most people but the fact it **is publicly available means it needs a significant degree of review is needed**. It is **hard to see what need it is satisfying**.

Lengthy narrative reporting **adds little value and is not read by anyone**

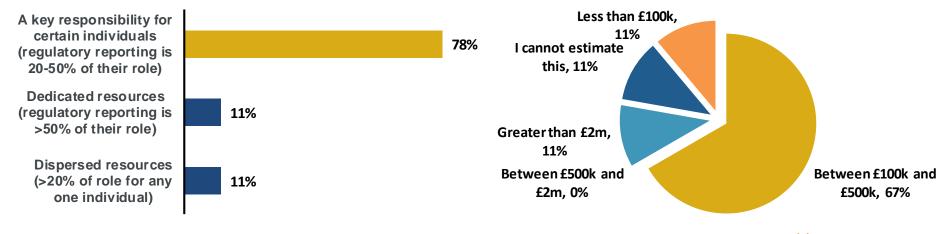
More useful detail for users of the report. Go back to PRA/FSA return format



Survey Results Regulatory Reporting (QRTs and SFCRs)

Resources employed

Cost of producing Regulatory Reporting







and Faculty of Actuaries

Proposed solutions

26 October 2018

Proposed Solutions

Key areas to address

Cost

- Cost outweigh benefits
- Onerous and time-consuming
- Public forms Significant degree of review needed

Detail

- Unnecessarily detailed
- Spurious accuracy
- Minimal useful information
- Where is the data being used?!

Understanding

- Clearer guidance needed: QRT
- Lack of understanding of what is submitted

Forms

- Several forms
- Same information asked for in different ways
- Pubic QRTs very high level so doesn't add value



Proposed Solutions

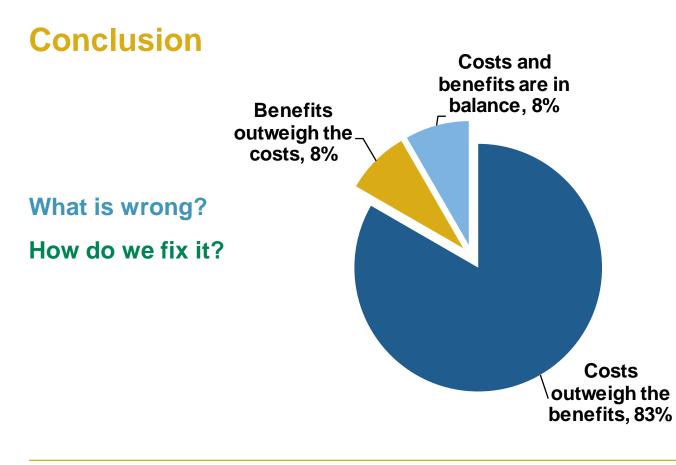
What regulations should do

	Cost	Detail	Understanding
Engage	 Engage more with firm populated and how 	ms and specify exactly	what needs to
Target	Ask firms and users a target that information	what information they w า	ould find useful and
Communicate	 Keep firms informed information is being up 	on the purpose of and v ised	where the
Monitor & Refine		ollected (private and pu eys and refine requirem	
			Ins and

of Actuaries

Proposed Solutions Reporting forms

	Forms
Aggregate	Should be aggregated to avoid repetition
Inhomogeneous	Create inhomogeneous forms specific to companies
Public forms	Appropriate level of detail to be more useful
Align	Align with market practices e.g., UK GAAP
	Insti and of A







The views expressed in this [publication/presentation] are those of invited contributors and not necessarily those of the IFoA. The IFoA do not endorse any of the views stated, nor any claims or representations made in this [publication/presentation] and accept no responsibility or liability to any person for loss or damage suffered as a consequence of their placing reliance upon any view, claim or representation made in this [publication/presentation].

The information and expressions of opinion contained in this publication are not intended to be a comprehensive study, nor to provide actuarial advice or advice of any nature and should not be treated as a substitute for specific advice concerning individual situations. On no account may any part of this [publication/presentation] be reproduced without the written permission of the IFoA [or authors, in the case of non-IFoA research].

