

Actuarial Research Centre

How many people does it take to run a tontine?

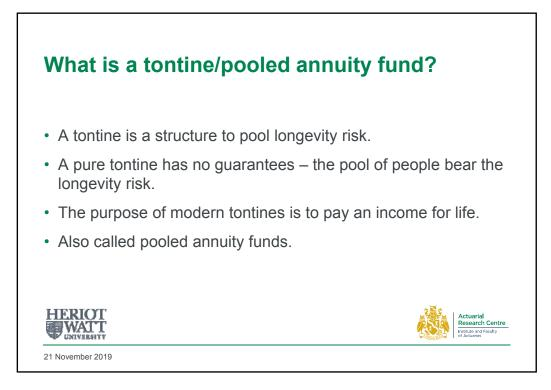
Catherine Donnelly Risk Insight Lab, Heriot-Watt University

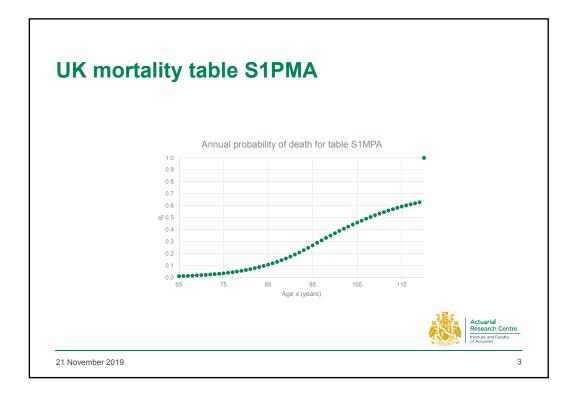
Joint work with Thomas Bernhardt (U. Michigan)

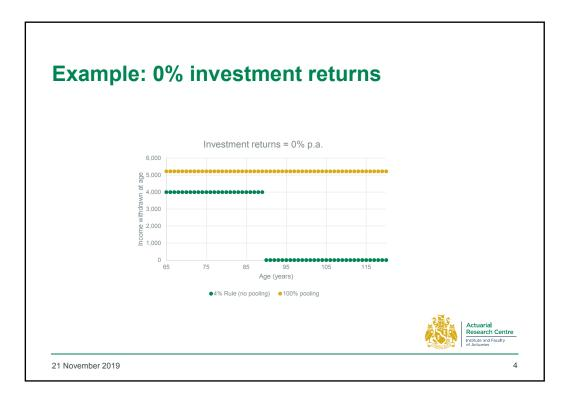
The '**Minimising Longevity and Investment Risk while Optimising Future Pension Plans**' research programme is being funded by the Actuarial Research Centre.

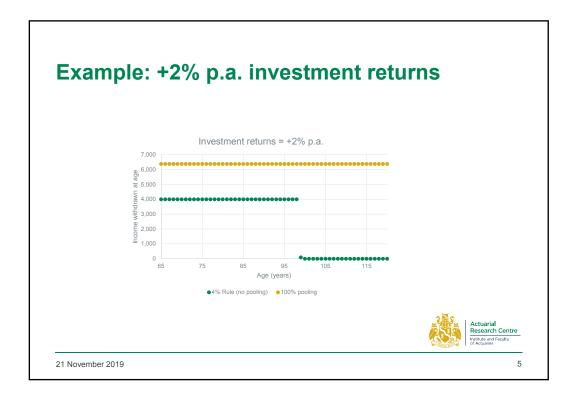
21 November 2019

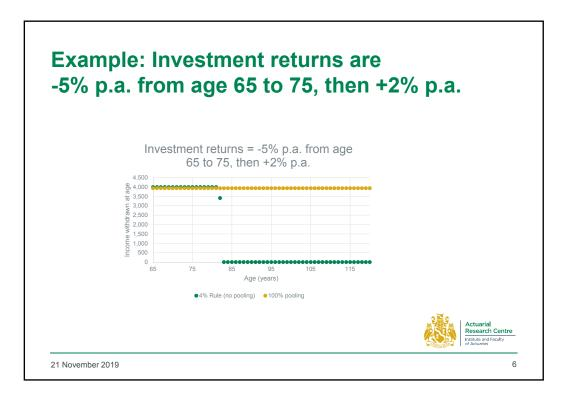
www.actuaries.org.uk/arc








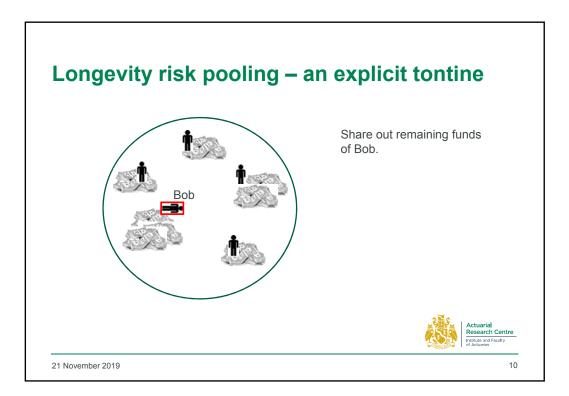


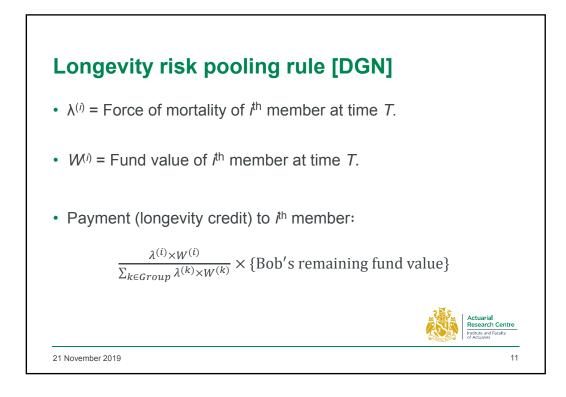





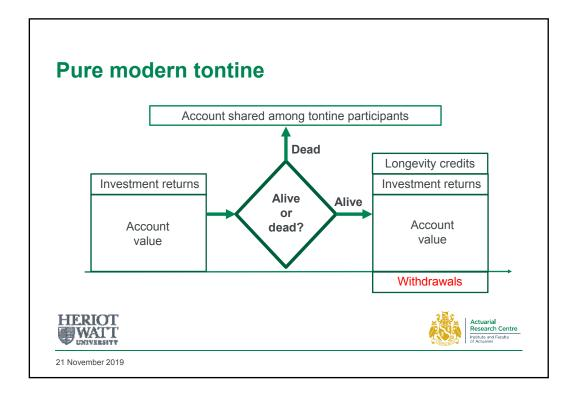


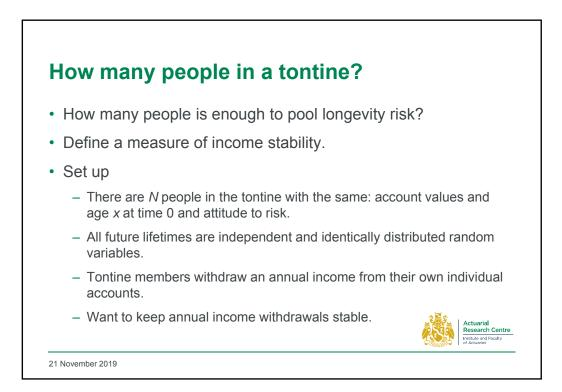


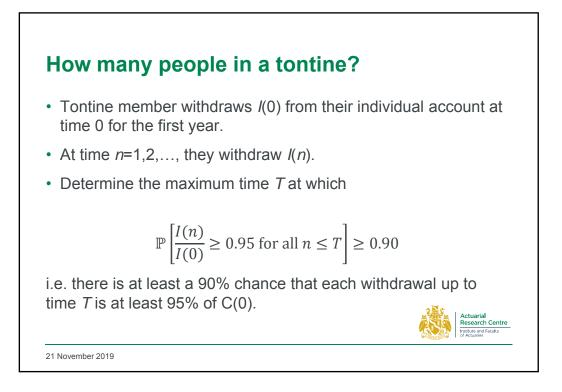


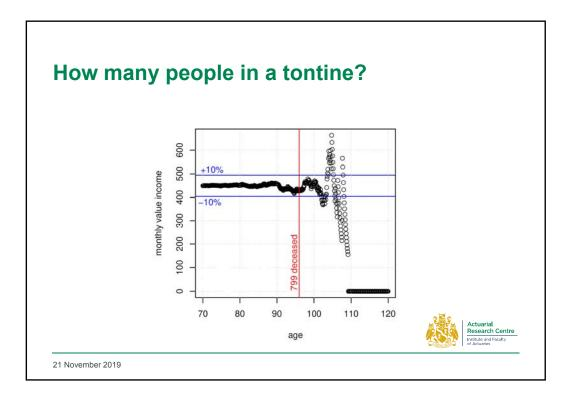


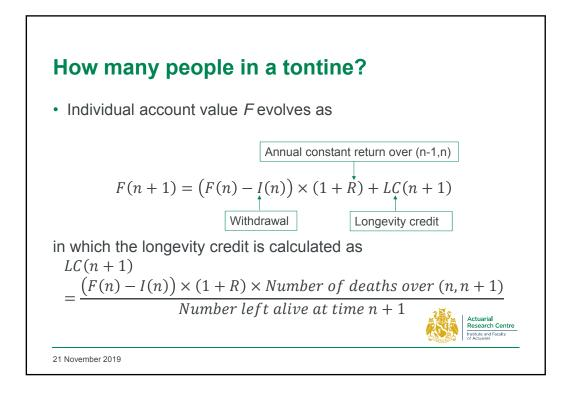




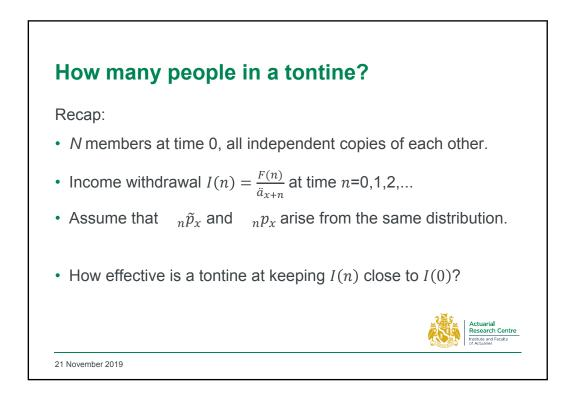


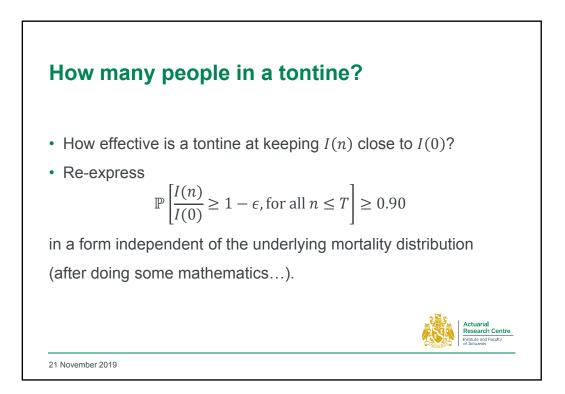


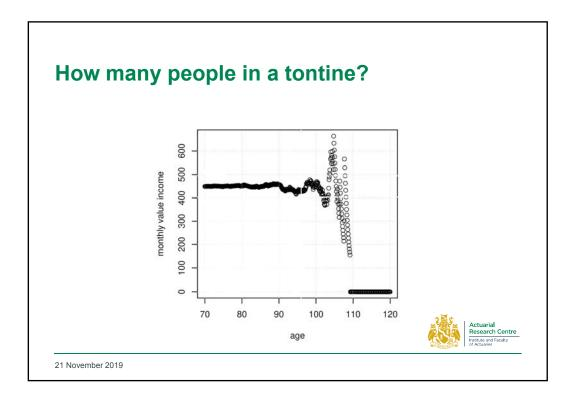


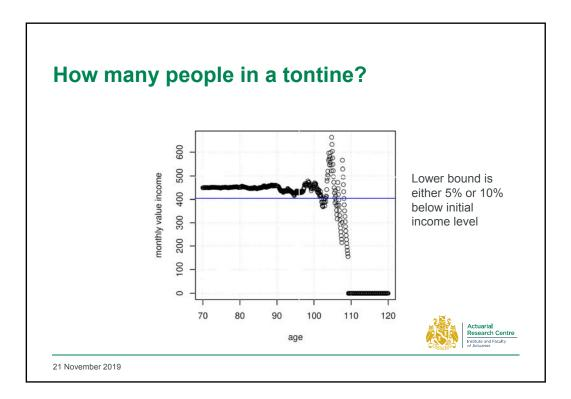


inew many	people in a tontine?	
• Withdrawal a	t time <i>n</i> is	
	$I(n) = \frac{F(n)}{\ddot{a}_{x+n}}$	
in which		
	$\ddot{a}_{x+n} = 1 + \sum_{k=1}^{\infty} (1+R)^{-k} _k p_x$	<i>z</i> + <i>n</i> ·
• In this set-up	,	
	$\frac{I(n)}{I(0)} = -\frac{np_x}{n\tilde{p}_x}$	
in which $\{ n \tilde{p}_x $ survival in the t	; $n = 0, 1, 2,$ are the empirical pontine group.	probabilities of Research Century Mathematical Actuarial Research Century Mathematical Actuarial









Percentage of membership who get a lifelong income with 90% certainty

Number of members in the tontine at time 0 <i>N</i>	When withdrawals are \geq 95% of initial withdrawal $\epsilon = 0.05$	When withdrawals are \geq 90% of initial withdrawal $\epsilon = 0.1$
100	6%	25%
500	31%	66%
1,000	48%	80%
5,000	83%	95%
10,000	91%	98%
		Actuarial Research C Institute and Fac

Percentage of membership who get a lifelong income with 90% certainty (in years starting from age 65 using S1FPL)

Number of members in the tontine at time 0 <i>N</i>	When withdrawals are ≥95% of initial withdrawal $\epsilon = 0.05$	When withdrawals are ≥90% of initial withdrawal $\epsilon = 0.1$
100	6% (5.1 years)	25% (13.3 years)
500	31% (15.0 years)	66% (23.2 years)
1,000	48% (19.2 years)	80% (26.5 years)
5,000	83% (27.4 years)	95% (31.9 years)
10,000	91% (30.0 years)	98% (34.4 years)
		Institute and Faculty of Actuaries

Percentage of membership who get a lifelong income with 90% certainty (in years starting from age 65 using S1MPL)

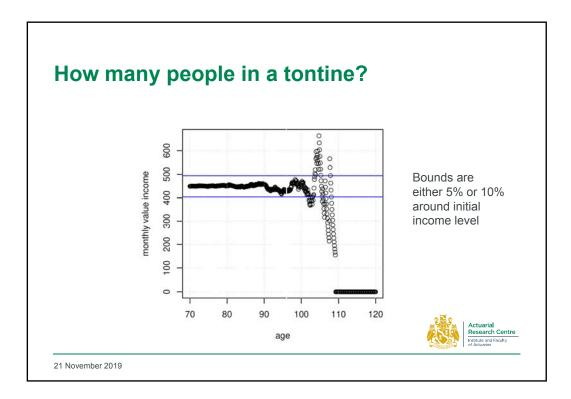
When withdrawals are \geq 90° of initial withdrawate $\epsilon = 0.1$	When withdrawals are \geq 95% of initial withdrawal $\epsilon = 0.05$	Number of members in the tontine at time 0 <i>N</i>
259 (10.1 years	6% (3.4 years)	100
66 ⁹ (19.6 years)	31% (11.6 years)	500
80 ⁰ (23.1 years	48% (15.6 years)	1,000
95 ⁰ (28.9 years	83% (23.9 years)	5,000
98 ⁹ (31.5 years	91% (26.8 years)	10,000
Institute and Facult of Actuaries		

Percentage of membership who get a lifelong income with 90% certainty 99% certainty

Number of members in the tontine at time 0 <i>N</i>	When withdrawals are ≥95% of initial withdrawal $\epsilon = 0.05$	When withdrawals are \geq 90% of initial withdrawal $\epsilon = 0.1$
100	6% 1 <mark>%</mark>	25% <mark>9%</mark>
500	31% <mark>14%</mark>	66% 43%
1,000	48% <mark>26%</mark>	80% 61%
5,000	83% 66%	95% 89%
10,000	91% <mark>80%</mark>	98% 94%
		Institute and Faculty of Actuaries

Years to get a lifelong income with 90% certainty 99% certainty starting from age 65 using S1FPL

Number of members in the tontine at time 0 <i>N</i>	When withdrawals are ≥95% of initial withdrawal $\epsilon = 0.05$	When withdrawals are ≥90% of initial withdrawal $\epsilon = 0.1$
100	5.1 years <mark>1.1 years</mark>	13.3 years <mark>6.9 years</mark>
500	15.0 years <mark>9.3 years</mark>	23.2 years 18.0 years
1,000	19.2 years 13.6 years	26.5 years 22.1 years
5,000	27.4 years 23.2 years	31.9 years 29.2 years
10,000	30.0 years 26.5 years	34.4 years 31.4 years
		Institute and Faculty of Actuaries



Percentage of membership who get a lifelong income with 90% certainty (change from lower bound only)

Number of members in the tontine at time 0 <i>N</i>	When withdrawals are \pm 5% of initial withdrawal $\epsilon=0.05$	When withdrawals are \pm 10% of initial withdrawal $\epsilon=0.1$
100	6% (+0%)	21% (-4%)
500	25% (-6%)	57% (-9%)
1,000	39% (-9%)	73% (-7%)
5,000	77% (-6%)	93% (-2%)
10,000	87% (-4%)	97% (-1%)
		Research Centre Institute and Faculty of Actuaries

