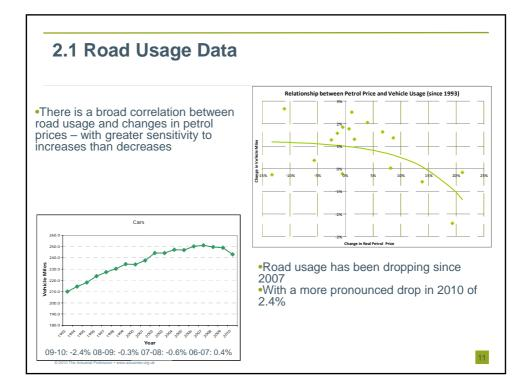
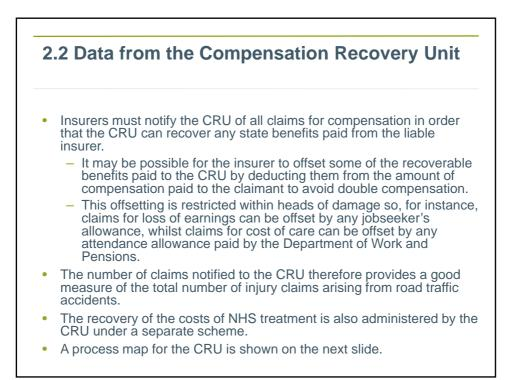
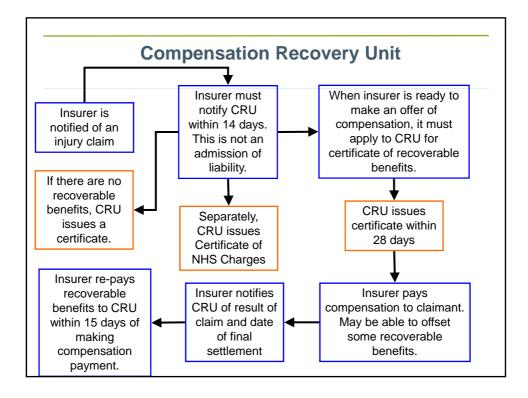


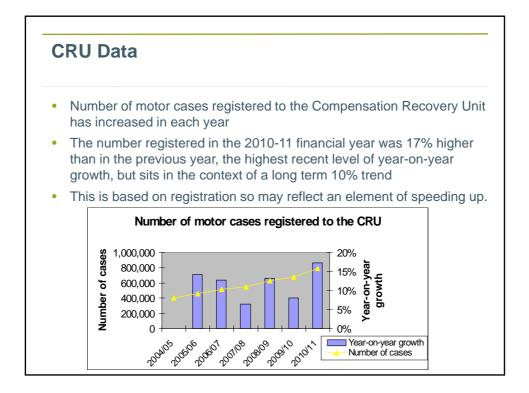


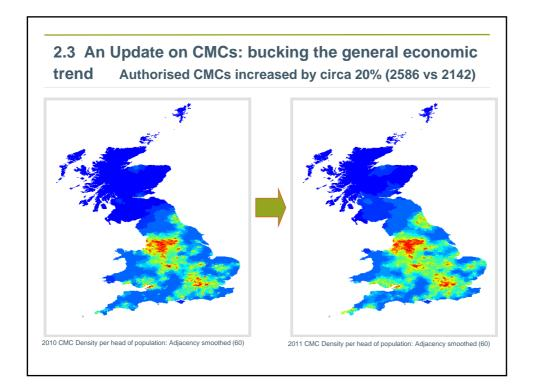
- 1. Road Usage Data
- 2. Data from the Compensation Recovery Unit
- 3. An Update on CMCs
- 4. Update on MOJ











## 8

Known hotspots have seen 20% growth overall. But the really high growth areas are Manchester, Liverpool, the North East of England, West of London, Norwich, Exeter and Plymouth.
Areas of previous high density are also areas of significant growth:
the top 20 areas from 2010 have seen around 20% increase
Manchester and Liverpool both show increases of close to 50%
The highest % increases in density are more diverse geographically:
Manchester and Liverpool both feature as high growth areas but are joined by the North East (Newcastle, Cleveland, Darlington), West of London (Slough, Kingston-upon-Thames, Twickenham) as well as the likes of Norwich, Exeter and Plymouth.

2010 - 2011 CMC Density per head of population: Adjacency smoothed (60)

•Blackburn and Huddersfield are unusual in showing a reduction in the number of CMCs since 2010.

