

Update from the UK Asbestos Working Party

Andy Whiting, Rhiannon Seah, Rob Brooks and Rob McGowan

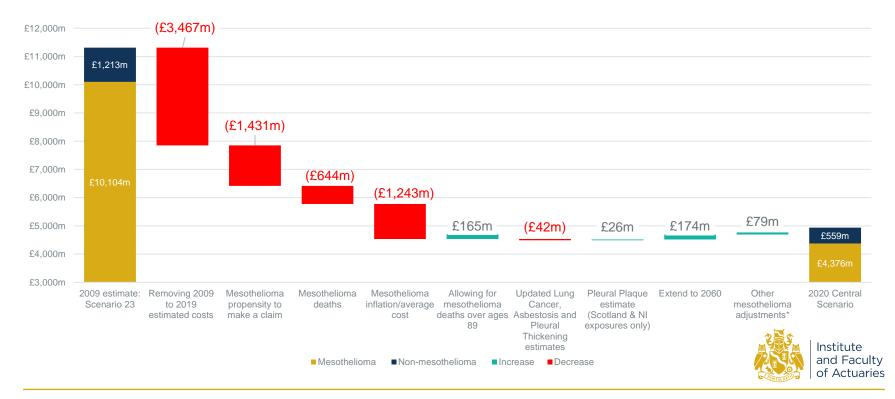
UK asbestos working party

New Market estimate

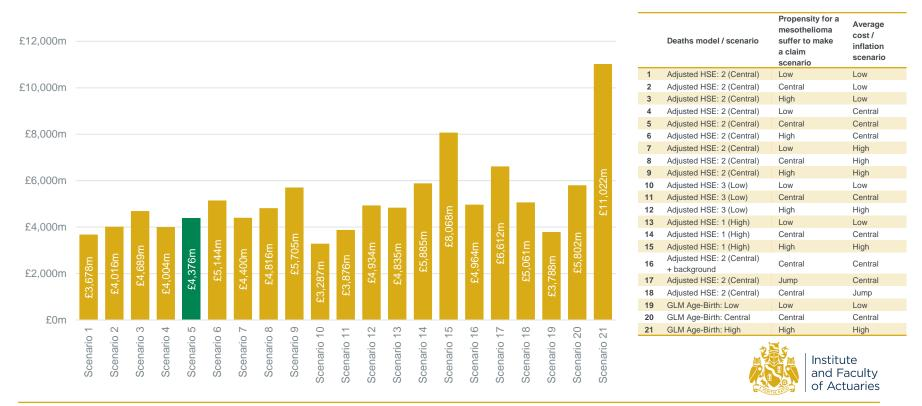
What drives the change



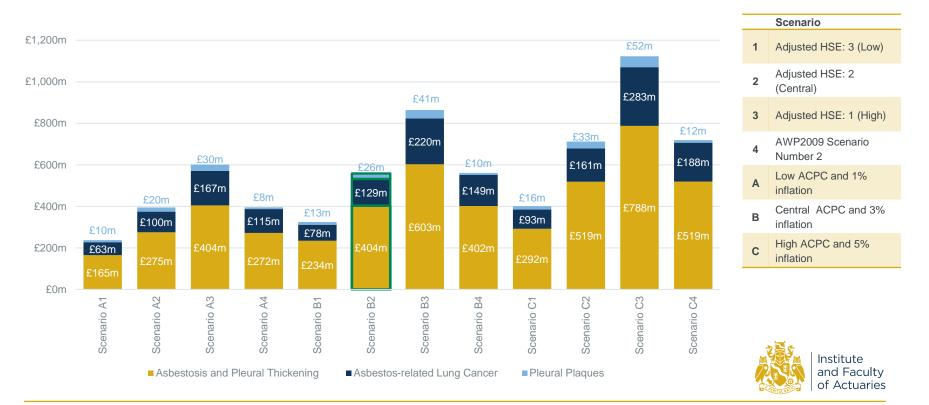
Key movements in central estimate



Range of estimates: Mesothelioma



Range of estimates: Non-mesothelioma



UK asbestos working party

Key areas of uncertainty

Mesothelioma and non-mesothelioma



Mesothelioma deaths

How mesothelioma deaths will run-off

- Limited data
- Population exposed to asbestos and the levels of their exposure (1980s and 1990s)
- Deaths at older ages 85+
- Latency and intensity
- COVID-19 impacts on asbestos exposed individuals



Propensity of a mesothelioma sufferer to make an EL insurance claim

Reducing propensity as the age of the sufferer increases

In more recent years it appears that the propensity at a given age has also been slightly reducing

Consider:

- Different generational behaviours; and
- Legal developments: Think adoption by the NHS of the National Mesothelioma Framework



Mesothelioma claims inflation

- Medical advances leading to new treatments or even a cure for mesothelioma;
- Changes in the take-up of current medical treatments (like Immunotherapy);
- Legal developments, different legislation;
- New guidance on costs from the Judicial Studies Board Guidelines on general damages and Ogden multipliers on future loss of income and dependency;
- Economic impacts affecting CPI, RPI and Earnings;
- Short, medium and long-term views around CPI / RPI / Earnings; and
- Inflation shocks (one off inflation shocks and long-term impacts)



Non-mesothelioma claims

- No publicly available epidemiological models exist for non-mesothelioma claims;
- Propensity to make a claim for these disease types;
- Inflation;
- Nil rates;
- Legal changes: Pleural Plaques 'de minimis' in England and Wales; and
- COVID-19 impacts



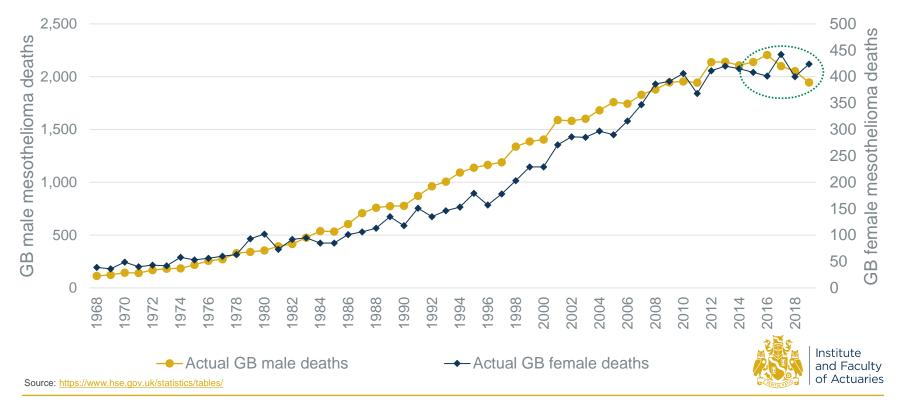
UK asbestos working party

GB mesothelioma deaths

Have we peaked?



GB male and female mesothelioma deaths



HSE statement on Impact of COVID-19

"The provisional figure for mesothelioma deaths in 2019 will be updated to take account of any deaths registered beyond March 2021 at the time of subsequent statistical releases. Although a disproportionate increase in the number of late registrations beyond March 2021 cannot be ruled out, this analysis suggests this is not likely to have a large impact on the provisional figure for 2019."



Source: https://www.hse.gov.uk/statistics/causdis/mesothelioma/mesothelioma.pdf

GB male mesothelioma deaths by age at death

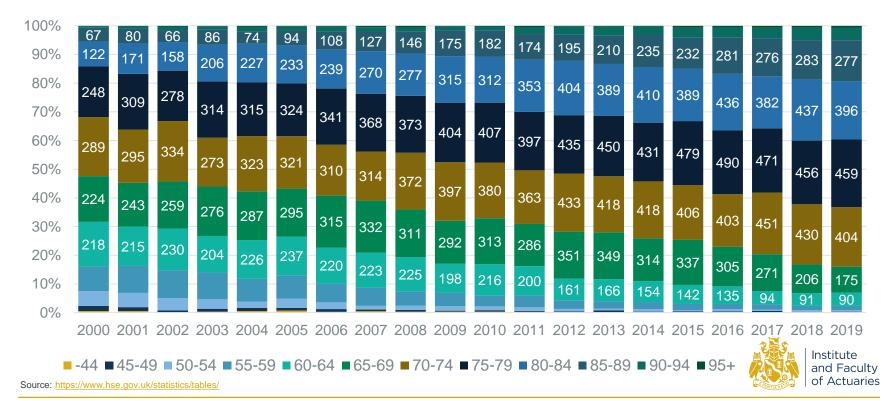
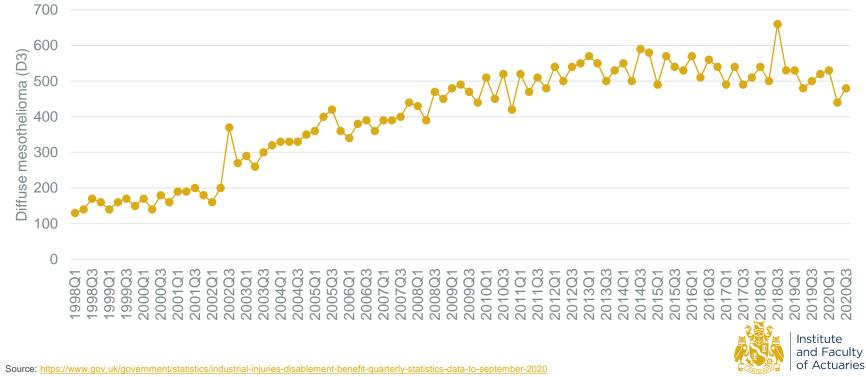
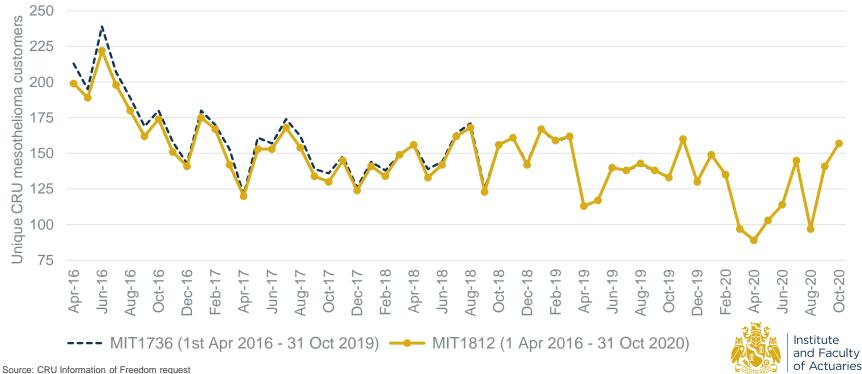


Table 1.10 Industrial Injury first diagnosed prescribed diseases all assessments by type of disease (Sep 2020)



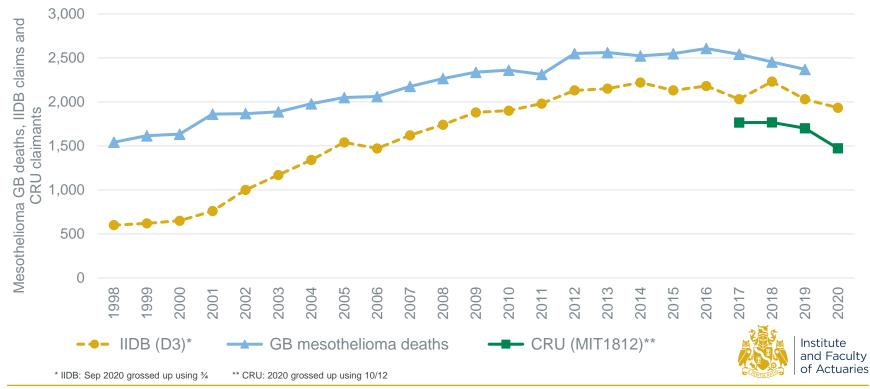
11 November 2021

Mesothelioma Claims Registered by the Compensation Recovery Unit (CRU): Earliest Date for each Customer Number

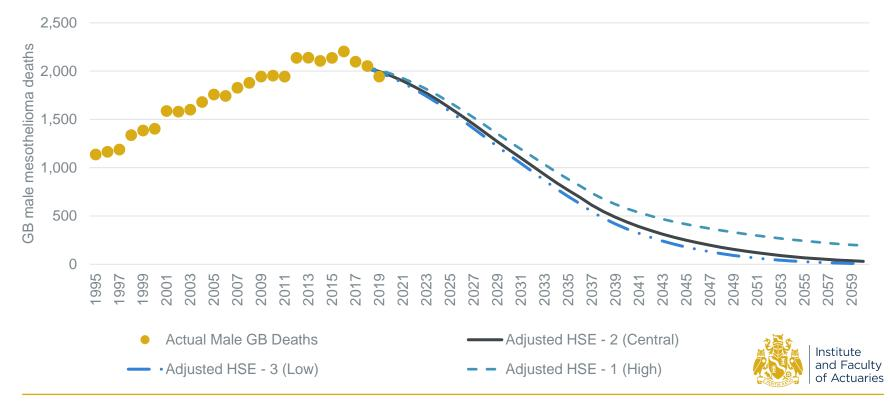


11 November 2021

Comparing trends in GB deaths, IIDB claims and CRU claimants

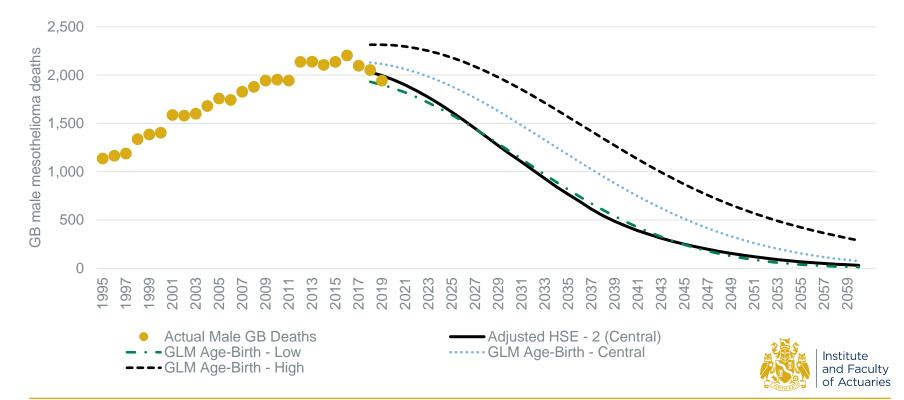


GB male mesothelioma deaths



11 November 2021

GB male mesothelioma deaths

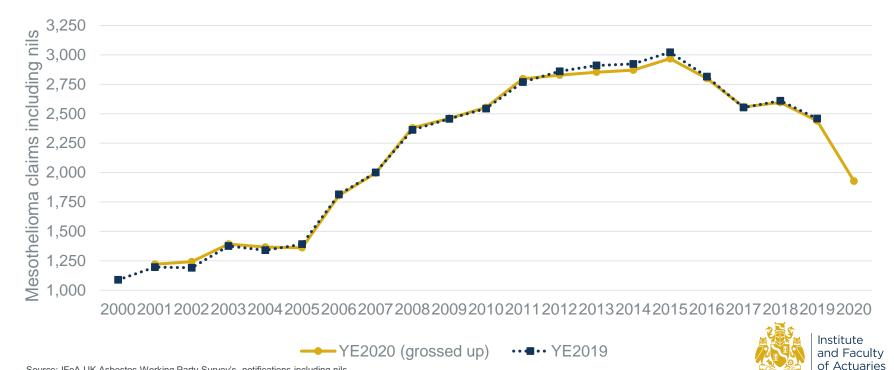


UK asbestos working party

UK survey experience



Mesothelioma notifications by notification year

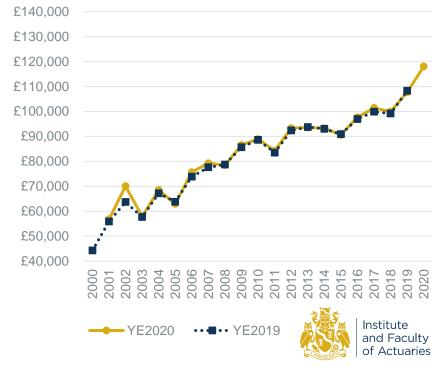


Mesothelioma average cost per claim (excluding nils)

Incurred average cost by report year



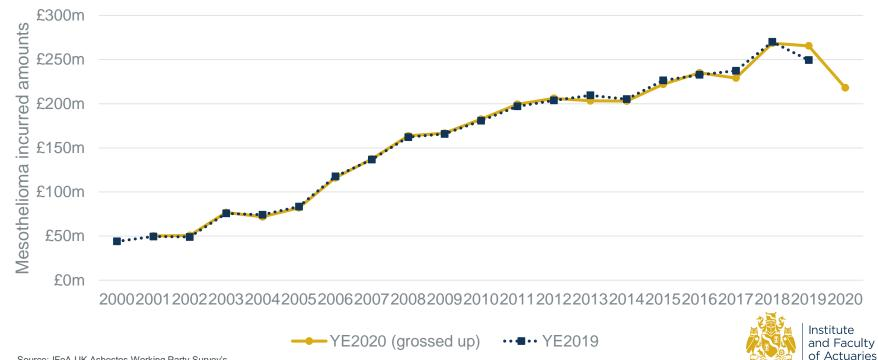
Settled average cost by settlement year



Source: IFoA UK Asbestos Working Party Survey's

11 November 2021

Mesothelioma Incurred by notification year



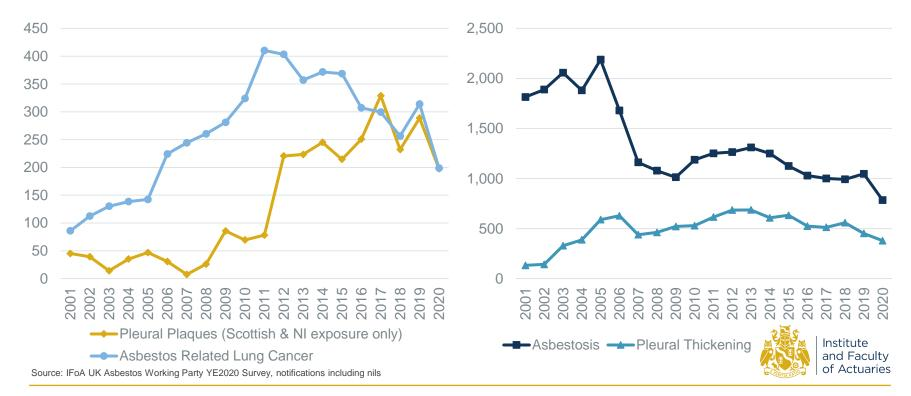
Immunotherapy

Survey	Claims reported / settled in	Request on Immunotherapy (including nils)	Request on Immunotherapy (excluding nils)	Agreed settlement on Immunotherapy treatment (including nils)	Agreed settlement on Immunotherapy treatment (excluding nils)
YE2020	2020				
YE2019	2019	7.4%	7.4%	3.4%	3.4%
YE2018	2018	8.8%	9.5%	1.0%	2.0%



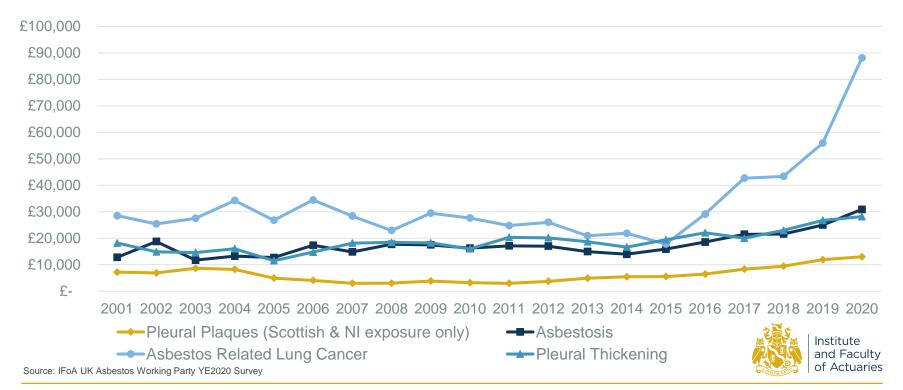
Source: IFoA UK Asbestos Working Party Survey's, averages are weighted averages

Non-mesothelioma notifications by notification year

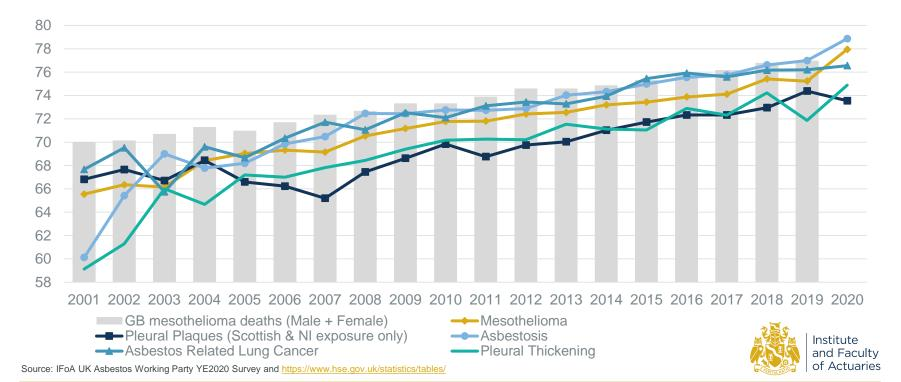


11 November 2021

Non-mesothelioma average incurred cost by notification year - includes settled nil claims



Average age by notification year and year of death



UK asbestos working party

Summary and Next steps

Working Party enters a monitor phase



Uncertainty remains

- Deaths and claims reducing, but how faster will they run-off
- Propensity stable, but generational or legal changes
- Immunotherapy
- Inflation
- COVID-19, are individuals exposed to asbestos higher risk?
- COVID-19, has it affected reporting?

Practitioners should consider the experience and trends, making adjustments to take into account new information and their own views around uncertainty

Monitoring phase (and new Chair)

- Actual Male and Female GB deaths (possible COVID-19 impacts)
- Updated HSE deaths projections
- New CRU data and claims to deaths relationship
- Insurance survey data
 - Notification of claims
 - Average cost / nil rates
 - Average age
- JSB Guidelines (court inflation)
- Changes to Ogden Tables (special damages)





The views expressed in this publication/presentation are those of invited contributors and not necessarily those of the IFoA. The IFoA do not endorse any of the views stated, nor any claims or representations made in this publication/presentation and accept no responsibility or liability to any person for loss or damage suffered as a consequence of their placing reliance upon any view, claim or representation made in this publication/presentation.

The information and expressions of opinion contained in this publication are not intended to be a comprehensive study, nor to provide actuarial advice or advice of any nature and should not be treated as a substitute for specific advice concerning individual situations. On no account may any part of this publication/presentation be reproduced without the written permission of the IFoA.

