


# MUQ

Sarah MacDonnell, LCP Alex Marcuson, Marcuson Consulting Seema Thaper, Deloitte Susan Dreksler, PwC



# MUQ (Measuring Uncertainty Qualitatively)

Stage 1: Bring together work that has done before into one place







09 August 2016 2

# Measuring uncertainty beyond "Bootstrap"



#### Framework elements

- Data uncertainty
- Expert udgement
- \* Effectiveness of methods
- \* Reserve risk appetite



#### Alternative approaches

- . Models for aggregate triangles
- Individual claims reserving
- . Interaction with capital models

#### Stage 2:

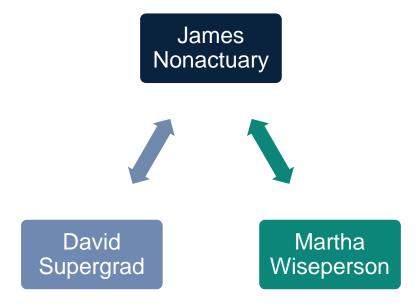
"Do something about it"

09 August 2016 3

#### Framework uses

Pooling knowledge/developing best practice in the profession Base structure for own internal framework **Articulation tool Training tool**  eg to support communication to stakeholders Record of areas Actuary considered Governance and validation Likely not to need to change much from year to year What questions to ask Awareness of areas of uncertainty User Institute and Faculty of Actuaries

# **Case study**





## Case study

**James Nonactuary, CFO, BigInsCo** is planning to attend the Reserving Seminar to see what all his actuaries get up to in their spare time.

A week before he is due to attend he approaches David Supergrad and Martha Wiseperson, two members of his actuarial team with the following problem...

James has been invited to watch the Andy Murray match at **Wimbledon** at 6pm by Megaconsultants Ltd. on the day of the reserving seminar.

At what time will he need to leave the reserving seminar to be pretty certain of making the start of the match?

James rushes off to a meeting shouting "be realistic, tell me I need to leave the seminar at lunch and I'll waste 5 hours stuck in a café outside Wimbledon!" and asks for a response the day before the seminar itself.

Taking into account what will be important for James, put together a short list of things Martha needs to consider to come up with her estimate.



## **David Supergrad**

- Using a web interface with Excel David takes the following approach.
  - § Every 15 minutes for the next 5 days he uses google maps to sample the time planned to get from the reserving seminar to Wimbledon using the "underground" icon, which incorporates walk time at either end.
  - Wanting to be super-careful, David inputs the just under 500 observations into an Excel spreadsheet and takes the value at the 95<sup>th</sup> percentile.



## Martha Wiseperson

Martha looks at her MUQ framework, making sure that she thinks through all aspects of the question...

What headings should Martha have in her framework?



#### **External influences**

Items that could potentially affect any travel time

- § What time of day the travel is at and does this change how past data can be used
- What time of year the travel is at and does this change how past data can be used
- Whether there is any planned/unplanned engineering work and how this could affect all types of transport
- § Whether everyone is going to Wimbledon at the same time, which could affect travel times



## **Underwriting risk**

Underwriting risk in this context is the risk that the wrong question is being answered – essentially that the terms and conditions of the question are different to what the actuary assumes at the start of the process.

- § James expects you to know (but doesn't tell you) that he needs to pick up Mrs Nonactuary from Islington on the way
- § James hates the tube and won't use it
- § There is a 30 minute queue for the security line before anyone can into Wimbledon



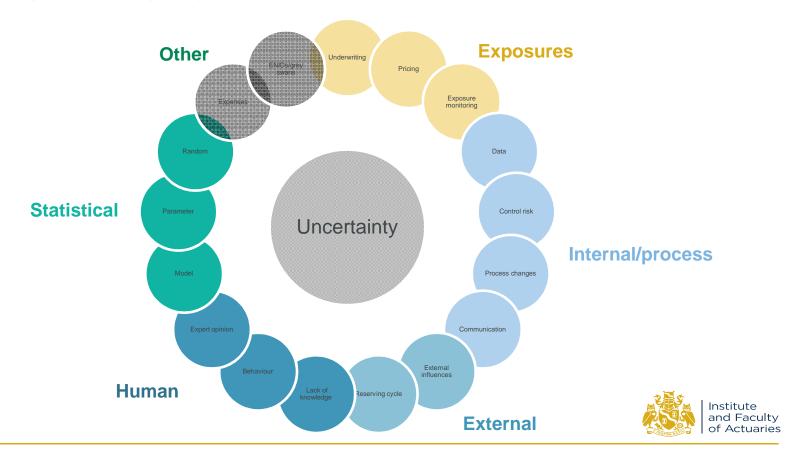
#### **Communication**

This is about communicating with all areas to find out information

- § James' PA may be able to tell you that he does not like using contactless technology and will have to queue up for a ticket
- § Internal travel assistants may have a preferred supplier for London travel that must be used
- § Has anyone had to do this calculation before for James and what the outcome of the model and what actually happened



#### **Martha's Framework**



# Case study The Results!

James is presented with two best estimates and two distributions

# David Supergrad 4939 percentileds 52 minutes As the last purpose seminar ends at 5pm. David decides to suggest to dames that he can be receive after the last but one seminar.

# Martha Wiseperson • \$1896 christocal delining interitie constitution area of winnished characteristics constitution area of winnished characteristics • Martha confidently deplotes to include delining and confidently deplotes to include delining the confidence of the confidence delining and confidence of the confidence delining the confidence of the confidence delining the confidence of the confidence delining the confidence of the confidence of the confidence delining the confidence of the c

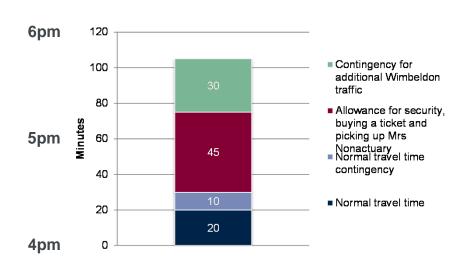
"Bloody actuaries – is it one hour or two hours – one's double the other.

Don't tell me it can be one of a range of results, I've heard that one before!"



# Results Martha

**Leave at 4pm** - the start of the last but one seminar (2 hours before start)



#### Key points

- 1. Assumes travel by taxi
- 2. Adjusted for seasonality and time of day
- 3. Last but one seminar is on measuring uncertainty and lasts for one hour
- 4. Match starts at 6pm

#### Key areas of uncertainty

- Normal travel time is based on 3 year's of data from real time journeys taxi timings.com
  - Contingency of 10 minutes based on 90<sup>th</sup> percentile
- If leave 15 minutes later, congestion due to Wimbledon effect will increase, but there is limited data to base this on



# Want to help shape the framework?

sarah.macdonnell@lcp.uk.com

