The Actuarial Profession
making financial sense of the future

SAPS Investigation

Brian Wilson 26 April 2007

Summary of Presentation

- Changes in organisation and operational changes since last year
- 2. Highlights of draft WP (March 2007), based on data received to end-June 2006
- 3. Moving on to graduations

Changes in organisation and operational changes since last year

Reporting Lines etc

- Now a CMI Committee the SAPS Mortality Committee
- Report to CMI Executive Committee
- Keep Pension Board of Actuarial Profession informed via
 Technical Support & Research Committee
- Now have Users Forum

CMI Members

- Firms of consultants (and possibly others) who contribute financially towards the investigation are CMI members
- Firms that supply data but who do not contribute are not CMI members
- CMI members have some advantages of membership

Scheme of Work for 2007

- Draft Working Paper analysing data received to 30/6/06
- 2. Graduations of data received to 31/3/07
- 3. Retailers' mortality study
- 4. Working Paper analysing data received to 30/6/07

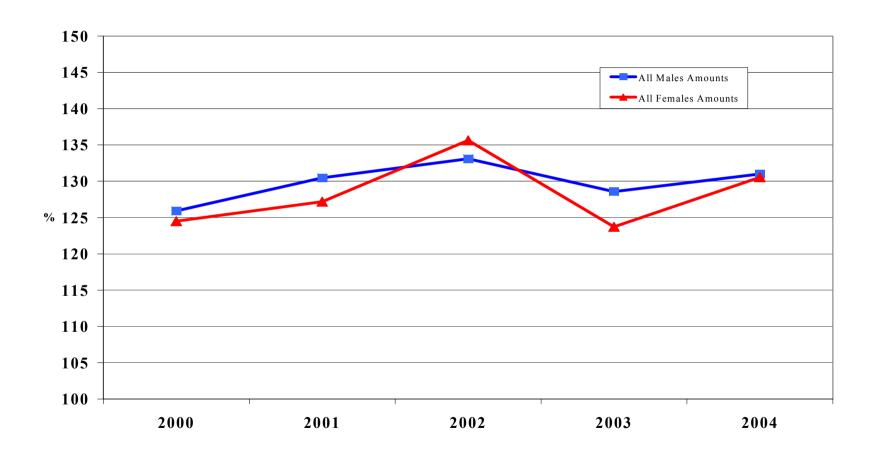
Draft Working Paper (March 2007)

Draft Working Paper (March 2007)

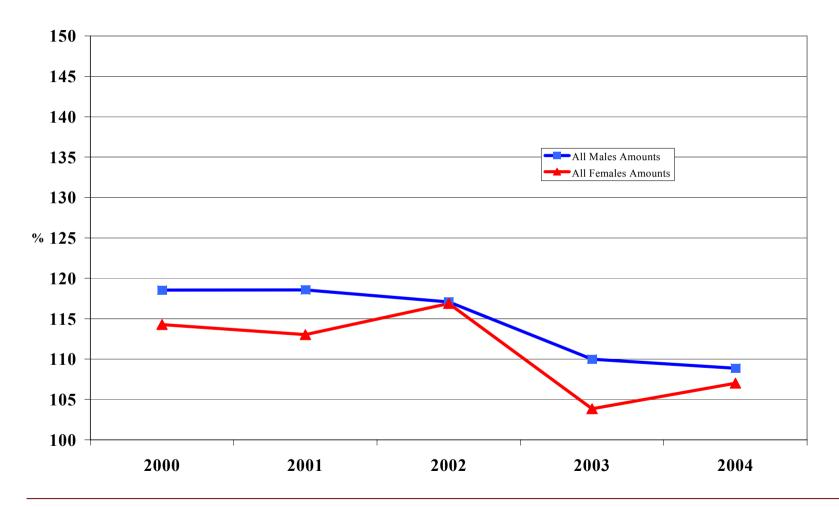
- Based on data received to end-June 2006
- Significant data problems delayed publication
- Now sorted
- Issued as draft to firms contributing to costs
- Feedback invited
- Subject to confidentiality clause
- To be issued in final September 2007



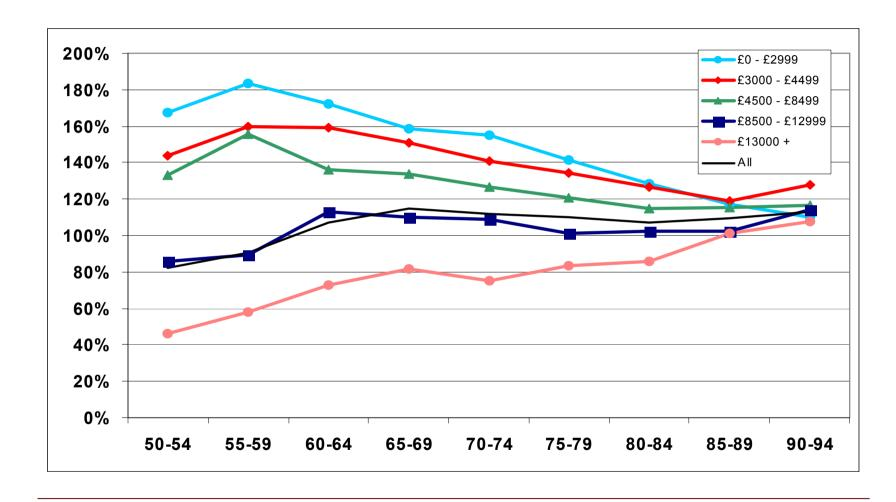
The Big Picture – 100A/E on PxA92sc



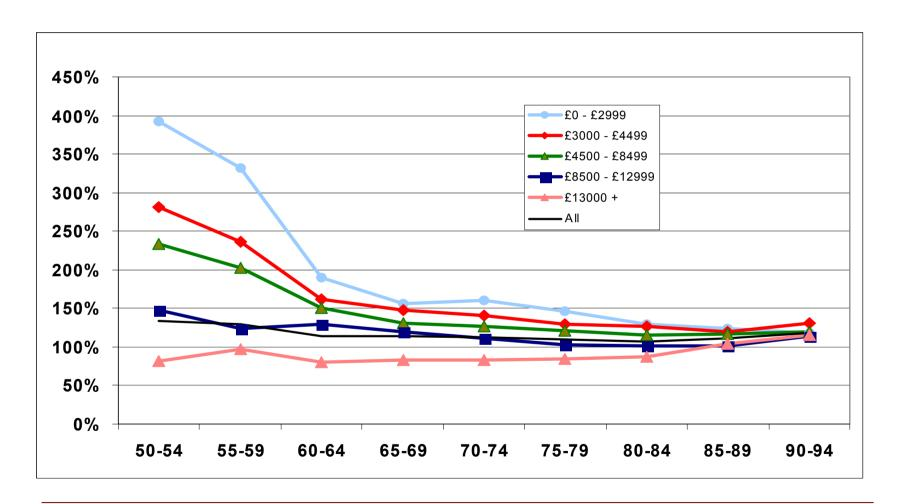
The Big Picture - 100A/E on PNxA00



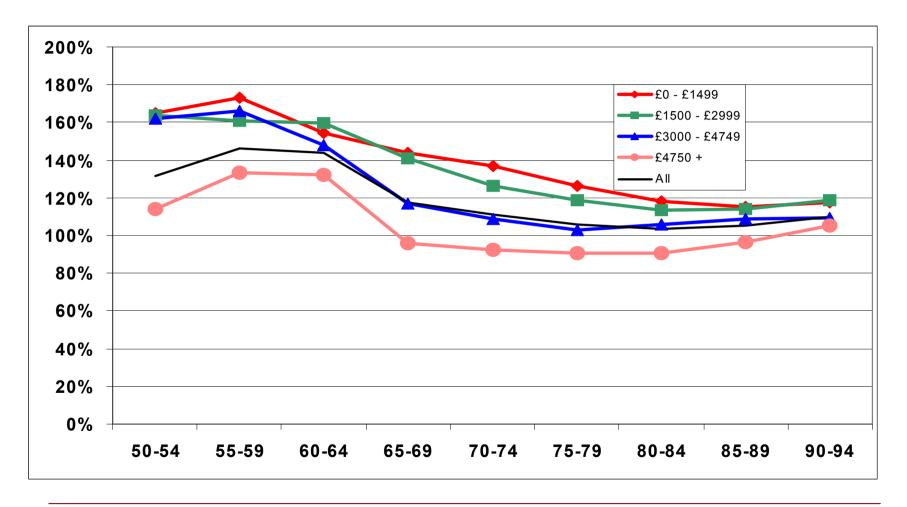
100A/E All Males Amounts on PCMA00



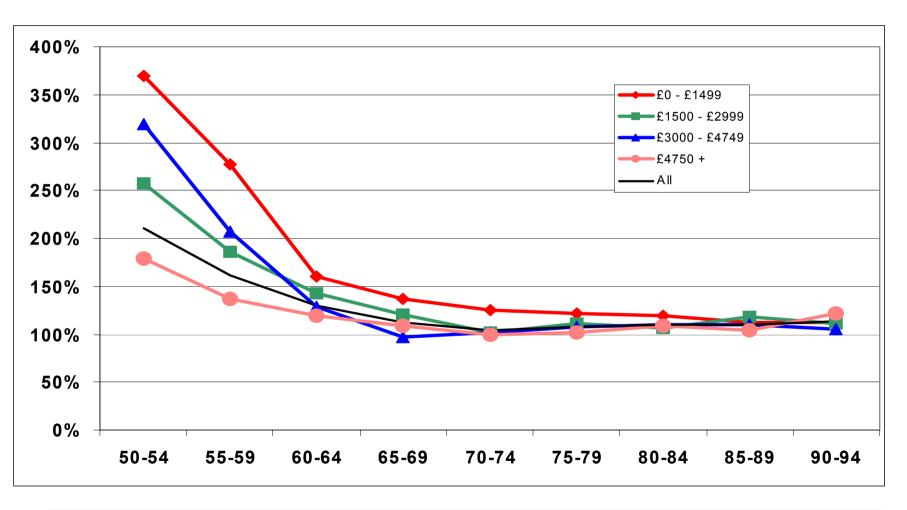
100A/E Normal Males Amts PNMA00



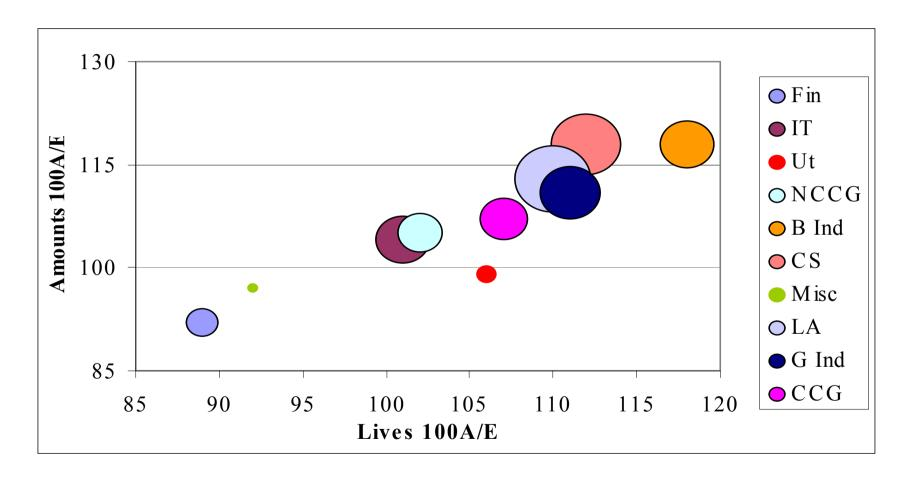
100A/E All Females Amts on PCFA00



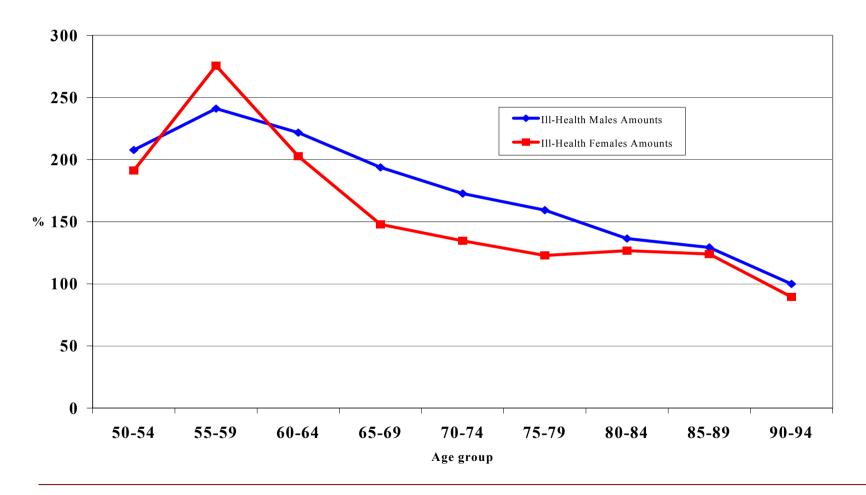
100A/E Normal Females Amts PNFA00



Analysis by Industry - Males

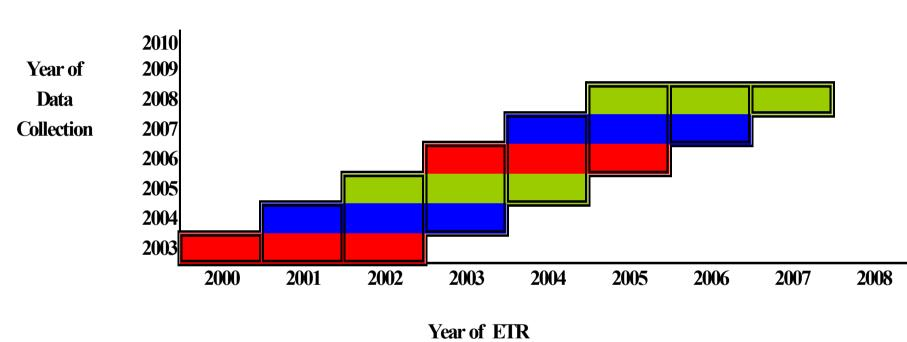


100A/E III-Health Amounts on PExA00

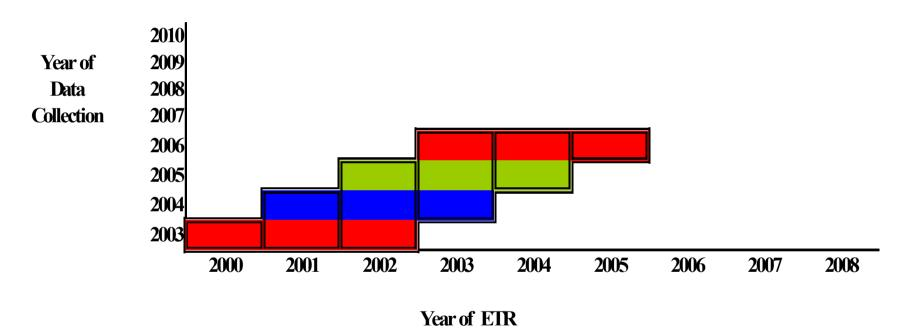


Moving on to graduations

Receipt of Data - In Theory - 1



Receipt of Data – In Theory - 2



What graduations are wanted?

So far the following have been requested:

- All male all data
- All female all data (excluding dependants?)
- Each of the above for high and low pensions
- Male and female ill-health
- Female dependants

WHAT DO YOU WANT?