

Climate Risk Reporting Practices by UK Insurance Companies and Pension Schemes

by Paul Klumpes (chair)
Madhu Acharyya
Gautam Kakar
Emily Sturgess

Disclaimer: The views expressed in this publication are those of the Climate Risk Reporting Working Party; do not represent the personal views of all authors, and not necessarily those of the Institute and Faculty of Actuaries. The Institute and Faculty of Actuaries do not endorse any of the views stated, nor any claims or representations made in this publication and accept no responsibility or liability to any person for loss or damage suffered as a consequence of their placing reliance upon any view, claim or representation made in this publication. The information and expressions of opinion contained in this publication are not intended to be a comprehensive study, nor to provide actuarial advice or advice of any nature and should not be treated as a substitute for specific advice concerning individual situations. On no account may any part of this publication be reproduced without the written permission of the Institute and Faculty of Actuaries.

Climate Risk Reporting Practices by UK Insurance Companies and Pension Schemes

Climate Risk Reporting Party Members

nl_208677

Abstract

Increasing global concern over the impact of climate change has recently led to public scrutiny over the adequacy of existing risk management practices by insurance companies and pension schemes in dealing with these challenges that potentially impact both individual actuaries and the IFOA generally. Most recently, the Prudential Regulation Authority (PRA) has issued further guidance concerning its expectations for the UK insurance industry regarding the development of an approach to disclosure on and management of the financial risks from climate change, while a Parliamentary Committee has demanded public clarification from UK pension scheme trustees regarding their degree of engagement with incorporating climate-related financial risks into their investment decision-making. The aim of this paper is to identify the dominating factors of the current evolvement of UK insurance companies' and pension schemes' climate risk disclosure practices. This paper analyses both the nature and extent of changes in the risk reporting practices of these entities that have evolved in order to meet these demands for increased accountability. We first analyse relevant sections of latest annual reports produced by a sample of 15 UK insurance companies and 15 pension schemes. We find only limited alignment of insurance firm and pension scheme annual reports with the 11 specific Task Force on Climate-Related Financial Disclosure's (TCFD) recommended disclosures. We also examine what key financial risk and/or other organisational characteristics are most closely associated with the degree of alignment with TCFD specified disclosures related to governance, strategy, risk management and performance metrics. We find that incentives facing sample insurance companies to align their climaterelated disclosures with TCFD recommendations are related to their management of reputation risk (measured on the basis of size and type of business). Whereas the incentives facing pension schemes are related to the desire to reduce information asymmetry (measured by liability risk) among their stakeholders concerning this issue. Further, consistent with a stakeholder theory explanation, it appears that only a minority of large, publicly listed insurance companies and large local government pension schemes are taking action to report on their actions to mitigate climate risk. We also discuss examples of best practice climate risk reporting. The implications for the actuarial profession in engaging with climate risk are discussed in line with the findings of the study.

Keywords

Internal

Correspondence details

P.Klumpes@gmail.com; 07720206788

1. Introduction

The aim of this paper is to identify the dominating factors affecting the evolution of current UK insurance companies and pension companies' climate risk disclosure practices. We achieve this aim by addressing the following objectives:

- (i) summarise the Task Force on Climate-Related Disclosures (TCFD, 2017) reporting guidelines related to 11 specific recommended disclosures concerning the impact of climate change on governance, strategy, risk management and performance metrics of UK insurance companies and pension schemes, and provide an overview of most recent institutional developments related to their implementation;
- (ii) review the relevant recent literature concerning the analysis of financial disclosures of climate change risk related information that may bear on the topic;
- (iii) analyse how recent climate risk reporting practices by a sample of 15 UK insurance companies and 15 pensions schemes have been impacted by key relevant guidelines and standards, and consider how these practices have evolved over time, to ascertain how climate change risk is being incorporated into their long-term investment decision-making;
- (iv) identify what key financial risk factors and/or other organisational characteristics are most closely associated with the degree of alignment by these entities with TCFD specified recommended disclosures and their extent of engagement with more generic climate risk related reporting; and
- (v) Identify and discuss examples of best practice climate risk reporting.

These topics are important because of increased regulatory and political scrutiny of the nature and extent of climate risk related reporting practices by UK insurance companies and pension schemes. This is relevant to the UK actuarial profession because many of the recent regulatory guidelines (e.g. TCFD (2017); the PRA (2015, 2019)) focus on the modelling and quantification of the financial impact related to various types of environmental risks – areas where actuaries have significant expertise. The research focuses on climate risk reporting obligations related to climate-related risk reporting practices of both insurance companies and pension schemes, where actuaries provide important regulatory, risk management roles and consultancy advice. Our analysis focuses both on annual reports and other public documents of the 15 largest UK insurance companies and the 15 of the largest UK pension schemes.

The scope of the analysis conducted in this research is restricted to how climate risk is reported, not how it is managed by insurance companies and pension schemes. However, more broadly, the Institute and Faculty of Actuaries (IFOA) has been active in the climate risk space with the establishment of a climate change working party focusing on a range of issues related to the management of climate risk (e.g. IFOA, 2015; 2018).¹ Recent developments in the regulatory and political spaces have led to calls for greater accountability related to the financial impact of climate change by UK insurance companies and pension schemes. Since many UK professional actuaries play management, advisory and regulatory roles in the financial management of these entities, this research provides insights into how their climate risk financial reporting have evolved in response to these developments.

The Climate Risk Reporting Working Party (hereinafter 'CRWP') seeks to incrementally contribute to this area by analysing recent developments in the reporting of climate change by a sample of UK insurance companies and pension schemes, in response to increasing regulatory and political demands for greater accountability of these organisations related to the financial impact of risks and opportunities related to climate change.² This is based on an analysis of both annual reports and various other documents produced by these entities, where these are publicly available. Our analysis also differentiates between the different regulatory settings for UK insurance companies and pension schemes, in order to better understand how climate change risk exposures can be more effectively reported.

The rest of this paper is organised as follows. Section 2 outlines the regulatory background and recent developments. Section 3 provides a review of recent related literature. Section 4 identifies the research objectives to be addressed in our analysis of current climate-related disclosures of large UK insurance companies and pension schemes. Section 5 outlines the research methods used to undertake the analysis. Section 6 discusses the results of analysis of the (i) the degree of alignment of risk disclosures by these entities with specific TCFD recommendations, and (ii) more generic disclosures concerning how climate change risk was being incorporated into their long-term investment decision-making.

_

¹ Other working parties, see https://www.actuaries.org.uk/practice-areas/resource-and-environment

² The CRWP was originally established as an Environmental Risk Reporting Working Party in 2016. However in response to ongoing regulatory developments related to climate change, including the issue of specific international recommendations and increased political scrutiny of pension schemes (discussed in more detail in chapter 2), the nature and focus of the working party was changed in mid-2018 to focus more specifically on issues related to the reporting of the financial impact climate change. Prior IFOA working parties have analysed incentives facing both the international insurance industry and UK companies, respectively, to report risk (e.g. Klumpes et al. (2014); Klumpes et al. (2016)).

Section 7 examines what financial risk factors and/or organisational characteristics are mostly closely related to the degree of alignment by these entities with specific TCFD (2017) recommended disclosures related to governance, strategy, risk management and performance metrics. Section 8 briefly discusses examples of good practice disclosures. Finally, section 9 provides a conclusion and some recommendations.

2. Institutional Background

This section provides an overview of the institutional background required to understand the context of climate-related reporting practices by UK insurance companies and pension schemes. Section 2.1 briefly outlines the current UK regulatory framework related to 'general purpose' risk reporting by insurance companies and pension schemes. Section 2.2 overviews recently implemented climate risk reporting guidelines. Finally, Section 2.3 discusses recent developments concerning both regulatory and political scrutiny of climate risk related disclosures by these entities of relevance to this study.

2.1. Current UK general purpose risk reporting requirements

Since UK insurance companies and pension schemes are established as differing forms of legal entities, it should not be surprising that the existing UK legal framework that regulates risk reporting differs substantially between them. Most importantly, the PRA (2019) expects insurance companies to provide the board and relevant sub-committees with management information on their exposure to the financial risks from climate change, for example, based on scenario analysis and the mitigating actions and associated timeframe the firm proposes to take. The management information should enable the board to discuss, challenge, and take decisions relating to the firm's management of the financial risks from climate change. This section is therefore confined to a very brief overview of those regulations applicable to risk reporting in 'general purpose' financial (annual) reports produced by these entities.

2.1.1. Insurance companies

Table 1 summarises the main existing regulatory framework governing risk reporting by UK insurance companies.³

³ Our final sample of insurance companies for the purposes of analysis (see section 5.2) also includes some insurance providers that are not subject to UK regulations discussed in this section (e.g. friendly societies, private health insurance entities). Due to space limitations we are unable to provide an overview of more bespoke regulations applying to those entities.

Table 1

Current UK Regulations Governing Insurance Company Risk Reporting

Title	Issuing Authority	Effective date	Brief description
Companies Act	UK Government	2006	Requires companies to produce strategic reports
Revised corporate Governance Code	Financial Reporting Council (FRC)	2014; 2018	Disclose information within a strategic report about their principal risks and future prospects
Reporting Guidelines on Key Performance indicators	Department of Environment (DEFRA)	2019	Companies should report performance indicators in a range of key topical environmental issues including environmental fines and resource use
International Accounting Standards (IAS) (IFRIC)	International Accounting Standards Board	Various, e.g. IASB (2001; 2011)	Value assets that can be affected by environmental impairment (IAS 16); provisions for environmental pollution, and remediation costs (IAS 37)

Source: Authors' own analysis

Sections 414A-414D of the *Companies Act 2006* requires companies to produce strategic reports as part of their annual report that includes a description of the company's principal risks and uncertainties.⁴ However the guidance focuses on company-specific information and does not provide a standard list of items to be disclosed. The Financial Reporting Council (2014) has since issued general principle-based guidance on the Strategic Report which includes the requirement that companies produce information related to their environmental impact when 'material' (FRC, 2014, 4).

The Revised Corporate Governance Code (FRC 2015, 2018) requires that UK company annual reports must now incorporate specific statements concerning (a) a "robust assessment" about their principal risks (C2.1); (b) company management's expectations about the future prospects of the company (C2.2); and (c) a review of the effectiveness of risk management procedures and monitoring policies (C2.3). In 2018, the FRC updated the guidance to encourage companies to 'consider the broader matters that may impact the performance of the company over the longer term including the interests of wider stakeholders' (FRC, 2018).

⁴ The 'Strategic Report' requirements were implemented through the Companies Act 2006 (Strategic Report and Directors Report) Regulations (SI 2013/1970) and overrides the former Companies Act requirement to produce 'business reviews'.

DEFRA (2019) has promulgated guidelines concerning the reporting of performance indicators by UK companies. These include both statistical-based indicators across a range of environmental areas, such as emissions, resource use as well as financial-based indicators such as environmental fines and expenditures. However, the guidance allows for considerable discretion by UK companies over the nature and extent of these performance indicators are reported by limiting its scope to only providing general principles of reporting quality, rather than specify exact key performance indicators to be reported (e.g. relevance, accuracy) (DEFRA 2019, 3).

Annual reports issued by publicly listed UK insurance companies must also comply with relevant International Financial Reporting Standards (IFRS) and International Accounting Standards (IAS) issued by the International Financial Reporting Standards Board, (IFRS).⁵ These mainly concern the financial disclosures and the recognition of financial statements that affect the form and content of annual reports and are also subject to audit by independent audit companies.⁶ However there are currently no requirements for UK auditors to explicitly consider the materiality and disclosure adequacy of climate-related risks.⁷

2.1.2. Pension Schemes

By contrast to insurance companies, there are no explicit requirements for reporting of climate-related risks for UK pension schemes.8Furthermore, general purpose reporting requirements for pension schemes is significantly more limited in scope and reports are not generally publicly available. Financial reports produced by UK pension schemes are subject to FRS 102, effective from 2015 and to a revised

-

⁵ The discussion in this section assumes Brexit will come into effect during 2019, and hence does not include an overview of current EU reporting requirements that apply to UK companies up to that date. EU Regulation No. 1606/2002 requires publicly traded EU incorporated companies to prepare their annual reports in accordance with IFRS, although such companies are also subject to slight variations to their interpretation across countries and due to compliance with domestic Generally Accepted Accounting Principles (GAAP). In the UK, Companies are subject to UK GAAP (FRS 102) which largely consistent with IFRS.

⁶ Insurance companies are also required to produce climate risk reports by the PRA. Additionally, there are also a range of potentially relevant auditing standards and detailed interpretative guidance on the application of IFRS issued by the International Financial Reporting Interpretation Committee, however due to space restrictions these have been excluded from review.

⁷ By contrast, the Australian Accounting Standards Board and the Auditing and Assurances Standards Board (2019) have issued a joint bulletin explaining their interpretation of accounting and auditing standards with respect to materiality and disclosure of climate-related risks.

⁸ However, UK pension schemes are required to produce a 'Statement of Investment Principles' which, from October 2019, need to refer specifically to ESG reporting issues.

SORP, effective for 2018.⁹ It requires market and credit risk disclosures in relation to pension scheme investments. They are also subject to specific risk disclosure requirements of the Pensions SORP.¹⁰ In relation to defined benefit schemes, it should be noted that the requirements of FRS 102 and the Pensions SORP confine any disclosure of long term actuarially-estimated employee benefits to a generic footnote, referring to the actuarial investigation report.¹¹ Thus the financial statements of UK pension schemes are confined to a statement of net assets without showing the actuarially-determined pension deficit or surplus.

2.2. Specific guidelines on climate-related risk reporting

In addition to UK specific codified regulatory and/or legal requirements for general purpose reporting related to climate change, voluntary accountability requirements, protocols, codes and guidance have also been promulgated. Unlike the accounting-based requirements discussed in section 2.1, these are voluntary and therefore entirely dependent on the organisation to choose whether or not to implement them, through either separate disclosure in the annual report or in a separate sustainability report. These are summarised in Table 2 and are briefly overviewed in the remainder of this section.¹²

-

⁹ FRS 102 replaced all previous accounting standards issued by the FRC and has set out specific requirements in relation to pension schemes. Formerly the financial reporting of UK pension schemes was only specifically regulated by the Pensions SORP issued by the Pensions Research Accounting Group. Subsequent to the issue of FRS 102 the SORP was substantially revised in 2014 to take account of these new requirements.

¹⁰ UK pension scheme reporting requirements are also subject to the Occupational Pension Schemes (Disclosure of Information) Regulations 2013. Interestingly, although FRS 102 are also applicable to pension schemes based in Republic of Ireland, the equivalent disclosure regulations applicable in that country do provide that pension schemes disclose 'an analysis of the financial technical and other risks faced by the pension scheme and the nature and distribution of these risks (Schedule B(18), Occupational Pension Schemes (Disclosure of Information) Regulations 2006 (as amended).

¹¹ This requirement is not consistent across all types of UK defined benefit pension schemes. For local government schemes, Paragraph 6.5.2.7 of CIPFA's code of practice on local authority accounting for 2016/17 sets out that the actuarial present value of promised retirement benefits based on projected salaries should be disclosed in the footnotes.

¹² Additionally, pension schemes may also 'engage' with climate change issues through voluntary membership of various other organisations, such as the Assets Owners Disclosure Project, the Carbon Reporting Principles, the Principles for Responsible Investments etc. This area is covered in section 7.

Table 2
Voluntary Environmental Reporting Guidelines

Rule name	Issuing	Effective	Overview and	Relevance to
Framework	organisation Climate	date(s) 2015	Application Guidance on reporting	environmental reporting Companies report their
for reporting environmental information and natural capital	Disclosure Standards Board		environmental information in mainstream reports	natural capital dependences, environmental results, risks, policies, strategies and targets, and performance against these targets
Climate- related financial disclosures	Task Force on Climate- related Financial Disclosures, Financial Stability Board	2017	Recommendations for companies to disclose climate-related financial risks and opportunities	Recommended disclosures concerning four core elements of how companies operate: governance, strategy, risk management and metrics and targets to help how they assess climate- related risks and opportunities

Source: Authors' own analysis

The Climate Disclosure Standards Board (CDSB) (2015) has issued guidance for large companies to disclose in their annual reports for reporting environmental information and about natural capital. It provides generic purpose reporting guidelines of a reporting organisation's natural capital dependencies, as well as environmental results, risks, opportunities, policies, strategies and targets. The reporting requirements are mainly focused on policies, strategies, risks and opportunities, as well as the firm's environmental performance and future outlook.

By contrast, the TCFD (2017) provides recommended guidelines concerning climate-related financial disclosures in their annual reports. It provides more detailed and specified guidance for recommended disclosures concerning the impact of climate change risk on governance, strategy, risk management and metric and targets for all MNE sectors. The recommended disclosures are to be implemented in the annual report or 'filing'. The 11 specific TCFD recommended types financial disclosures are further categorised into four major areas; (i) governance (2 dimensions), (ii) strategy (3 dimensions), (iii) risk management (3 dimensions) and (iv) metrics and targets (3 dimensions). These are reported in

Appendix 1. In 2018, a number of large financial services companies, including UK insurers and pension schemes, announced that they would implement the TCFD recommendations (Seekings, 2018).¹³

2.3. Recent developments

In addition to the above general guidelines, climate risk reporting practices by UK insurance companies have been influenced by a report published by the PRA (2015). This identified three main types of climate risk factors to which UK insurance companies are exposed: physical, transition and liability. It recommended that insurance companies incorporate disclosure of these risk factors within their statements of principal risks. Subsequently, the PRA (2019) undertook a review of current climate risk management practices of the UK banking and insurance sectors. It found that, "while companies are enhancing their approaches to managing the financial risks from climate change; few companies are taking a strategic approach that considers how actions today affect future financial risks" (PRA, 2019). By contrast to the range of environmental and/or climate risk reporting regulations and guidelines applicable to UK insurance companies, there are currently no specific regulatory or voluntary requirements for UK pension schemes to report environmental risks. Moreover, there has been an ongoing debate as to whether pension scheme trustees should explicitly take account of climate change related issues as part of their investment strategy. In 2015 the Law Commission (2015) stated that there was no reason why UK pension schemes should not take account of environmental factors as part of their fiduciary duty regarding investment policy. Additionally, there are a range of investment industry initiatives to monitor a range of 'Environment, Social and Governance (ESG) factors as part of Responsible Investment Strategy, such as the Assets Owners Disclosure Project (AODP) and the International Investors Group on Climate Change (IIGCC).

Since its 11 specific climate related disclosure recommendations were issued in 2017, the TCFD has issued two annual status reports (TCFD, 2018; TCFD, 2019) concerning the degree of alignment with its recommendations. Its most recent status report, issued in June 2019, found that, based on a review of annual reports issued by large companies in 142 countries, that the average number of recommended disclosures per company has increased by 29% from 2.8 in 2016 to 3.6 in 2018.¹⁴

¹³ These insurance companies also voluntarily agreed to sign up to the UNEP FI Principles of Sustainable Insurance www.unepfi.org/psi/

¹⁴ The approach used by the TCFD (2018, 2019)) to evaluate the degree of alignment between annual report climate risk disclosures and its recommendations are discussed in more detail in section 3.2.

There has also been increased regulatory and political scrutiny of disclosures related to climate change. In early 2018 the House of Commons Environmental Audit Committee (HCEAC) wrote to trustees of major UK pension schemes requesting information as to what actions they were taking on Climate Change. Subsequently the Green Finance Taskforce Inquiry recommended 'companies and investors' should implement the TCFD framework to 'develop their financial, corporate governance and stewardship disclosures'. HCEAC subsequently issued a report in mid-2018 (HCEAC, 2018) which recommended compliance with the TCFD disclosures. It identified three categories of respondents; 15

- (i) 'more engaged' actively managing climate risk and committed to implementing the TCFD disclosure recommendations;
- (ii) 'engaged' acknowledged climate change as a risk but only as part of ESG factors, with greater caution about committing to TCFD reporting; and
- (iii) 'less engaged' climate risk not considered specifically as a strategic risk and no current plans to report climate risks.

3. Literature Review

This section briefly outlines and reviews prior research related to climate-related risk reporting practices by companies. ¹⁶ Section 3.1 first discusses various theoretical perspectives concerning the costs and benefits associated with voluntary adoption of TCFD recommended disclosures by large UK insurance companies and pension schemes. Section 3.2 briefly reviews prior empirical research on this topic.

3.1. Perceived Costs and Benefits of Climate Risk Reporting

This section briefly outlines legitimacy, reputation, information asymmetry and transparency rationales for the development of sustainability reporting as identified by Herzig and Schafteller (2011). Spence and Gray (2006) explored the motivations underlying social and environmental reporting in the UK.

¹⁵ A detailed analysis of these responses is provided in Section 6.

¹⁶ This literature review is confined to research specifically undertaken in relation to reporting of climate-related risks by the UK insurance and pension scheme sectors. We recognise that there is ongoing research currently being conducted by other organisations with an interest in this area, such as PRI, IIGCC, AODP, Global Investor Coalition, CDP and UKSIF. However, this research is beyond the scope of our analysis, and therefore has been excluded from this section.

Perceived benefits and pressures facing UK companies ranged from business efficiency, market drivers, reputation and risk management, stakeholder management, internal champions and mimetic motivations.

An essential goal in defining strategies to disclose sustainability information is to establish, maintain or repair legitimacy (Deegan, 2002). This applies for the public acceptance of the company generally, as well as for the acceptance of particular management decisions and activities by the company's key stakeholders.

Another explanatory motive underlying sustainability reporting can be the enhancement of a company's reputation and risk management (Bebbington et al., 2008). Outstanding corporate reputation is often related to higher brand value and may contribute to increasing business success (e.g. Fombrun, 1996). In particular, reputation may be enhanced by reporting about successful engagement in non-market matters, i.e. in social and environmental projects that are not considered to be part of core business activities.

Reporting climate risk information may also help reduce information asymmetry between a company and its stakeholders concerning its engagement with such issues (Schiemann and Sakhel, 2018). Companies that are perceived as being simultaneously high performers both in the market and for society may face less friction and problems in their business relationships with suppliers, traders, public authorities and other stakeholders.

Finally, with the collection and analysis of information as well as the creation of greater transparency, sustainability reporting can support internal information and control processes (Owen and Dwyer, 2008). Reporting non-financial corporate activities signals a willingness to communicate about and deal with societal issues, and may serve to secure a continuing good relationship with the company's stakeholders (Roberts, 1992; Herzig and Schafteller, 2011).¹⁷

9

¹⁷ There is conflicting evidence within the broader environmental reporting literature (e.g. Arena et al. 2015; Clarkson et al. (2008)) as to which of these explanations might be most influential.

3.2. Review of Literature on Climate Risk Reporting

This section briefly outlines and reviews prior research related to climate-related risk reporting practices by companies. ¹⁸ We first review the TCFD's (2018) own analysis of the degree of alignment by various companies with its recommended disclosures. We then discuss briefly discuss examples of research of most relevance to our study. ¹⁹

As outlined in section 2.3, the TCFD (2018, 2019) has published annual 'status reports' which reviewed the extent of implementation of the TCFD (2017) recommended climate-related disclosures across a range of industry sectors as reported in the latest 2017 reports available at that time. It undertook a comprehensive review of the extent of global compliance with its 11 key recommended disclosures by eight different global industry sectors, including the insurance sector and 'asset owners' (which would include pension schemes).²⁰ The TCFD's (2018) review methodology comprised analysis of both (a) 'baseline information on the alignment of climate-related financial disclosures ('yes' or 'no') using artificial intelligence software ('Al review'); and (b) a more disclosure practices review of 200 large companies (25 from each of the 8 groups) ('disclosure review').²¹

Due to the limited public availability of 'asset owner' reports, the TCFD's analysis was only confined to 5 sectors, including insurance companies. The TCFD (2018, 20) analysis found that the 311 insurance companies report subject to the 'AI review' appeared to align with the recommended disclosures less frequently than other groups, whereas the 25 insurance companies report subject to the 'disclosure review' aligned with the recommended disclosure more frequently than any other groups except banks.

Pinsent Masons (2018) undertook a series of interviews with key UK pension scheme trustees in the light of the HCEAC (2018) inquiry into how they are managing the risk of climate change generally. They found that trustees face a number of barriers to effective climate risk management, due to a lack

¹⁸ This literature review is confined to research specifically undertaken in relation to reporting of climaterelated risks by the UK insurance and pension scheme sectors. We recognise that there is ongoing research currently being conducted by other organisations with an interest in this area, such as PRI, IIGCC, AODP, Global Investor Coalition, CDP and UKSIF. However, this research is beyond the scope of our analysis, and therefore has been excluded from this section.

¹⁹ This literature review is not intended to be comprehensive, but provides some insight into how risk reporting disclosure practices have been previously examined.

²⁰ The discussion contained in this section is confined to the TCFD (2018) status report, which was subsequently updated in 2019 (TCFD, 2019) to which the interested reader is referred.

²¹ A more detailed discussion of the TCFD (2018) 'Al review' methodology is outlined in section 5.

of clarity of regulatory and methodological issues. However, they also found that the financial impact of climate risk was less influential in a fund's climate risk management strategy.

Other studies have examined the propensity facing companies to engage in climate risk reporting, but have only examined this issue for non-financial companies. For example, Eccles and Krzus (2017) conducted a field experiment to evaluate climate related risk reporting practices by the US oil and gas industry in the year prior to the publication of the TCFD (2017) recommended disclosures. They found that significant variations in reporting practices, with most disclosures occurring in voluntary sustainability reports rather than in the annual report financial filings, as recommended by the TCFD.

Ben-Amar and McIlkenny (2015) examined the relationship between the effectiveness of corporate governance and voluntary climate change disclosures by a sample of Canadian industrial companies during 2008-2011, responding to the annual Carbon Disclosure Project (CDP) annual questionnaire. They found a significantly positive association between board effectiveness and their decision to respond to the questionnaire.

Finally, Amel-Zadeh (2019) conducted a global survey of investors and companies on the materiality of climate risk for financial reporting. Whereas the majority of investors surveyed believed that climate risk is financially material and thus heightened regulatory and litigation risk, this view was not shared by the companies surveyed. Amel-Zadeh (2019) concluded that this misalignment resulted in a lack of corporate disclosure related to climate risk.

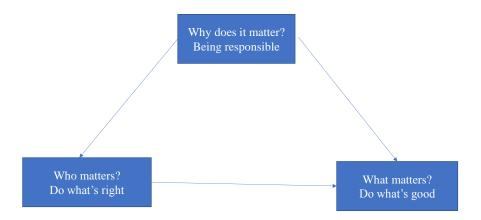
An important issue affecting climate risk reporting practices that is not addressed specifically by the above literature concerning corporate incentives sustainability reporting generally is that UK insurance companies and pension schemes face different regulatory environments, as noted in the previous section. UK insurance companies may choose to report on their climate risk using either (or both) 'formal' reporting mechanisms (e.g. mandatory, publicly disseminated corporate annual reports) as well as other more 'informal' communication devices (e.g. publicly available documents concerning 'environmental responsibility', such as a Statement of Investment Principles, ESG Reports, Strategic Reports or other 'corporate social responsibility' or 'sustainability' reports) accountability mechanisms. By contrast, UK pension schemes do not have any formal public accountability obligations concerning climate risk reporting, but is restricted to their members and to the regulator. Furthermore, they face very limited broader societal accountability for climate-related risk, depending on whether or not their

trustees choose to voluntary adopt related to societal-wide 'responsible investment' objectives or otherwise see it as simply generating higher long-term investment returns.

3.3. A Conceptual Framework for Analysing Climate Risk Reporting

The review of relevant prior theories identified a complex range of incentives facing organisations reporting obligations related to environmental risk. However, these are mainly limited in scale and scope to non-financial companies, and in connection with 'formal' annual reporting mechanisms. By contrast, the institutional background discussed in the previous section highlights that insurance companies and pension schemes face industry-specific regulatory environments and face political and/or regulatory scrutiny concerning their broader engagement with a wider range of climate-related reporting issues. Reynolds et al. (2009) propose a framework for various dimensions of accountability related to environmental responsibility that can be applied to various contexts. Their framework distinguishes among a range of alternative (consequentialist – 'doing what's good', deontological – 'doing what's right' and ecological – 'being virtuous') perspectives concerning normative, philosophical and political dimensions of accountability for environmental risk. These questions are intended to provide insights into the following issues: (a) what we can and need to take responsibility for; (b) who might do it and how; and (c) why the concept of environmental responsibility is relevant to the topic (Reynolds, 2009). This general framework is summarised in Figure 1.

Figure 1
Environmental Responsibility: General Framework (Reynolds et al., 2009)



We apply this general framework to insurance companies and pension schemes, respectively. A major difference between these types of organisations is that insurance companies have both formal and informal accountability relationships with a range of stakeholders. By contrast, pension schemes' accountability for climate risk is more limited. Furthermore, climate risk reporting may be located both in the context of 'formal' (via the mandatory corporate annual report) and 'informal' (via publicly available documents, such as 'corporate social responsibility reports') accountability mechanisms. By contrast, UK pension schemes have more limited accountability to their members and to the regulator. ²² Furthermore, there is only very limited broader societal accountability for climate-related risk, depending on whether or not trustees choose to voluntarily adopt recommendations by ESG oriented investors concerning 'responsible investment' objectives.

4. Research Objectives

²² This point relates to the discussion in section 2.1.2, where it was noted that UK pension schemes do

not currently have any formal public accountability requirements related to climate risk.

Based on the above literature review, this paper seeks to extend the findings in the existing literature by analysing the degree of alignment with TCFD recommended disclosures based on both quantitative and qualitative analysis of current reporting practices by samples of large UK insurance companies and pension schemes. Specifically, our research seeks to provide evidence on four primary research objectives related to this issue:

- (i) The degree of alignment of climate-related financial disclosures contained in annual reports produced by produced by large UK insurance companies and pension schemes disclosures with specific TCFD recommendations, as disclosed in both (a) the most recently available annual reports; and (b) how these reporting practices have evolved;
- (ii) More generic disclosures concerning action taken on climate risk. We establish questions related to engagement, reporting and policy, and strategic action issues associated with whether insurance firm and pension scheme long-term investment decision-making is engaged with climate change;
- (iii) Examine, using more formal econometric modelling techniques, what key financial risk factors and/or organisational characteristics are most closely associated with (a) the degree of alignment by climate risk reporting practices by UK insurance companies and pension schemes with specific TCFD recommendations and (b) their level of engagement with climate risk reporting issues more generally; and
- (iv) Identify and discuss examples of best practice climate risk-related reporting by UK large insurance companies and pension schemes.

The remainder of this paper is organised to answer each of these research questions. Section 5 provides empirical analysis related to research questions (i)(a) and (i)(b). Section 6 investigates further research question (ii). Section 7 provides more formal econometric model tests of research question (iii), using the statistical relationship between (a) the degree of alignment of annual reports with TCFD specified recommendations and (b) more generic climate-related financial disclosures with various financial risk and organisational characteristics. Finally, section 8 briefly discusses some examples of best practice climate risk related reporting practices.

5. Research Methods

This section provides a brief outline of the research methods used to address each of the research questions identified in section 4.

5.1. Sample selection procedures

The sample was initially based on the 25 largest UK pension schemes, which had responded to the HCEAC (2018) request for information concerning how climate change risk was incorporated into their long-term decision making. Because UK pension schemes are not legally obliged to publicly disclose their annual trustee reports, the analysis undertaken to address research questions (i) and (ii) was restricted to the latest trustee annual reports which have voluntarily been made publicly available. We were only able to identify trustee annual reports that were made publicly available by 15 out of the 25 largest UK pension schemes which had responded to the HCEAC (2018) request.

In order to provide comparable evidence concerning the degree of alignment with TCFD recommendations between large UK insurers and large UK pension schemes, most recent annual reports produced by the largest 15 UK insurers were used for the analysis undertaken to address research questions (i) to (iv).²³ Appendix 2 lists the samples of UK insurance companies and pension schemes.

5.2. Data Sources

Our analysis is restricted only to the most recent publicly available, primary research data sources issued by the samples of UK insurance companies and pension schemes.²⁴ This restriction is consistent with the approach taken by the TCFD's (2018) own analysis on the degree of alignment with TCFD recommendations. In the case of UK pension schemes, this has been supplemented by the HCEAC's (2018) analysis of trustee responses to their inquiry.

In order to address the research question (ii), the analysis was based on all publicly available documents produced by the 25 largest UK pension schemes. These included 'Statement of Investment Principles' or other publicly available documents. For the equivalent sample of UK insurance

²³ The sample of top UK insurers was selected based on the latest Insurance Post survey (https://www.postonline.co.uk/profile/top-100-insurers-2018)

²⁴ Our empirical and qualitative analyses reported in sections 6 to 8 are based on publicly available accessed up to 15 April 2019.

companies, all publicly available documents were analysed, including 'Corporate Responsibility Reports', 'Strategic Reports', 'Sustainability Reports' or other named documents provided on the corporate website.²⁵

In order to address question (iii), we obtained key financial risk factors from publicly available information, either directly from the sample entity publications, or extracted from the ORBIS database. Research question (iv) was addressed by reference to climate risk reporting practices contained in annual reports of those UK large insurance companies and pension schemes which were most closely aligned with TCFD recommended disclosures and/or showed highest degree of engagement with more generic climate risk reporting issues.

5.3. Research Design

Our research design used to address questions (i)(a) and (i)(b) replicates that of the TCFD's (2018) disclosure practices review. The TCFD undertook both a manual and artificial intelligence software 'Al review'). However, in reporting the results of their research, the TCFD (2018) admitted that there were significant and material discrepancies obtained from their manual disclosure practices review and their Al review. As we do not have access to the Al software used by TCFD to perform their analysis, and in the light of these discrepancies, our analysis is based only on a manual, researcher-based analysis of the degree of alignment of annual reports with the various 11 TCFD recommendations.²⁶

To address research questions (ii) to (iv), we assessed the publicly available information produced by insurance companies and pension schemes based on the following three sets of general questions as an indication of the extent of action they have taken to mitigate climate risk.

1. Engagement with external organisations issues:

²⁵ A number of sample insurance companies also produced information related to climate change and, more broadly, environmental issues, as narrative information available on their websites but not formally incorporated into any publicly available documents. For scoping reasons, we have not analysed these disclosures.

²⁶ To the extent that our analysis is based on a manual, researcher-based review rather than an Albased review, we acknowledge that there may be differences in the quality and consistency of our approach to that adopted by TCFD (2018). However, because the TCFD (2018) did not provide details of the exact Al software package used to undertake their analysis, we do not consider that this a serious deficiency of our research.

- i. Is the insurance company/ pension scheme a signatory of the Principles for Responsible Investment?
- ii. Is the insurance company/pension scheme a member of the International Investors

 Guarantee scheme?
- iii. Is the insurance company/pension scheme a signatory of the Carbon Disclosure Project?2. Reporting and policy issues:
 - Does the insurance company/pension scheme maintain a responsible investment policy or similar?
 - ii. Does the insurance company/pension scheme recognise climate change as a driver of long-term risk and return, as distinct from a broader definition of ESG?
 - iii. Is climate risk specifically addressed in the statement of investment principles?
 - iv. Does the insurance company/pension scheme report in line with TCFD or intend to do so in the near future?

3. Action taken issues:

- i. Has ESG in general impacted the insurance company's/pension scheme's asset allocation/ stewardship approach?
- ii. Has climate risk specifically impacted the insurance company/pension scheme's asset allocation / manager selection / stewardship approach?

In assessing this issue, we assigned a score of 2 ('positive') if there was evidence that the insurance firm or pension scheme had positively engaged on this issue, 0 ('negative') if they had not and 1 if there was ambiguity on their position ('neutral').

5.4. Definition of Variables

In order to address research question (iii), we define the following definitions of key variables related to both (a) the dependent variables related to either (i) the degree of alignment with specified TCFD recommended disclosures or (ii) or the extent of more generic climate-change related disclosure as discussed above and (b) independent variables related to either financial risk and/or various corporate characteristics of relevance to our research, based on our review of prior theoretical perspectives and empirical research evidence in section 3. Table 3 defines the key variables of relevance to our study.

Table 3 Variable Definitions

Panel A: Dependent Variables

Variable Name	Label	Definition
Degree alignment	DegAlign	Researcher coded from the degree of alignment, calculated as a percentage, of climate-related disclosures with the 11 recommended TCFD disclosures
Engagement score	Engage	A categorical variable which measures the extent to which the entity has adopted or is planning to adopt the 8 various issues related to engagement, reporting or action categories, defined in section 5.3. A score of 2 is assigned if the entity is 'positively engaged' on the issue, a score of 1 is assigned if there appears to be only limited engagement or the trustee report is ambiguous on this issue, otherwise a score of zero is assigned.

Panel B: Dependent Variables

Variable Name	Label	Definition
Financial liability risk	LiabRisk	The capital adequacy of the entity, defined as either (a) the Solvency II capital adequacy ratio for insurers or (b) the actuarial relation of pension scheme liabilities to assets
Investment risk	InvRisk	The percentage of total financial investment assets of the entity which are (a) non-cash and/or (b) not immediately convertible into cash (e.g. equities, property)
Size	LNSize	The total investment assets of the entity, defined in terms of £billions of pounds, as per the Statement of Financial Position (2017-18), converted to logs.
Return on Assets	ROA	The total return on investment assets as a percentage of total investment assets, for the latest reporting period (2017-2018)
Percentage of outside directors	OSDirect	The percentage of board of directors/trustees which are not directly affiliated as employees of the reporting entity.
Business type	BusType	A dummy variable indicating the type of business engaged in by the entity. In the case of insurance companies, either general insurance (=1) or life insurance (=0); in the case of pension funds, either single sponsoring employer (=1) or multi-employer sponsors (=0)
Ownership structure	Owner	A dummy variable indicating the type of sponsoring organisation. For insurance companies: either publicly listed entity (=1) or private listed or mutual entity sponsor

		(=0). For pension schemes either private sector sponsored (=1) or public/non-profit sector sponsored entity (=0)
Type of Entity	Entity	A dummy variable indicating whether the entity is either an Insurance company (=1) or a pension scheme (=0)

In order to test whether the degree of alignment of climate risk related disclosures with TCFD recommendations is related to information asymmetry (e.g. Clarkson et al., 2008), we measure both liability and asset related standard measures of financial risk. The liability risk measure (*LiabRisk*) is defined either by reference to the Solvency II capital adequacy ratio (for insurance companies) or the funding ratio of the actuarial valuation of assets to assessed liabilities (for pension schemes). The asset risk measure (*InvRisk*) is defined as the percentage of total financial investments that are invested in non-cash convertible assets, such as equities, private equity, property, derivative instruments and other 'risky' asset classes).

To test the hypothesis that the degree of alignment of climate risk related disclosures with TCFD specific recommendations is related to either legitimization, reputation and/or risk management issues; we measure both the total size of assets (measured in logs – *LNSize*) and the periodic return on total assets (*ROA*), respectively. We predict that, consistent with the results of prior related research (e.g. Bebbington et al., 2008) a positive relationship between the size and/or periodic return of the entity and the degree of alignment of climate risk-related disclosures with TCFD specific recommendations.

We also include a control variable for the effectiveness of corporate governance, which we define as the percentage of outside directors on the board (*OSDirect*). Consistent with prior research findings (e.g. Ben-Amar and McIlkenny, 2015), we predict a positive relationship with the percentage of outside directors on the board and the degree of alignment with TCFD recommended disclosures.

Finally, in order to test the predictions of stakeholder theory, we incorporate three further variables to control for variations in the type of entity being analyzed. First, we incorporate a dummy variable that delineates between either publicly listed (=1) and non-publicly listed (=0) entities for insurers, and between private sector (=1) and publicly sector sponsored pension schemes, respectively (*Owner*). We also include a dummy variable indicating the type of business, either general (=1) or life (=1) for insurance companies, or single (=1) or multiple (=0) employer sponsored pension scheme, respectively incorporate line of business (*BusType*). Finally, we also incorporate into our pooled regression a further

dummy variable to delineate between sample insurance companies (=1) and pension schemes (=0), respectively (*Entity*). Consistent with the predictions of stakeholder theory (e.g. Roberts, 1992) we predict a positive relationship between the relative degree of stakeholder engagement, as proxied by whether or not the entity is publicly listed, and multi-employer sponsored, and the degree of alignment of climate-related risk disclosures and TCFD specific recommendations.

5.5. Econometric models

Based on the above discussion, we predict that UK insurance companies and pension schemes are primarily motivated to align their climate related risk disclosures with specific TCFD recommendation in order to reduce information asymmetries concerning this issue (i.e. as proxied by *LiabRisk*). By contrast, we predict that their propensity to demonstrate engagement with climate risk reporting issues is driven primarily by reputation and political risk management (i.e. as proxied by *LNSize*). We therefore develop the following OLS regression models in order to test research objectives (iii)(a) and (iii)(b), respectively;

Model 1: the degree of alignment with specified TCFD recommended disclosures;

Model 2: the extent to which entity adopts generic climate-related disclosures;

Where i represents the reporting entity, t represents the years, $DegAlign_{i,t}$ is the degree of alignment between firm disclosures and the TCFD specified disclosures, and $Engage_{i,t}$ is the total engagement score of the firm i at the time t related to its extent to which it adopts generic climate-related disclosures contained in its annual report of shareholders or interested parties, $LiabRisk_{i,t}$ and $LNSize_{i,t}$ are the main explanatory variables, $X_{i,t}$ is a vector of control variables, and $\epsilon_{i,t}$ is the random error term.

Since we do not have any economic theory as to the form and nature of the association between the independent and dependent variables defined in models (1) and (2), we assume a linear relationship and therefore follow the prior literature by using standard multivariate OLS regression tests that are based on normality and independence assumptions, and separately report various robustness checks and tests to examine departures from these assumptions.

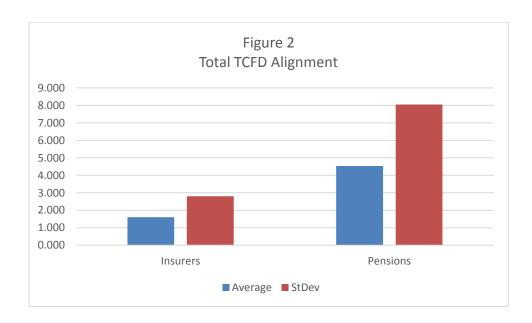
6. Analysis of Climate Related Disclosures

This section reports a basic analysis of the key dependent variables of interest to our study based on our sample of 15 UK insurers and 15 pension schemes, with TCFD disclosures. Section 6.1 discusses the degree of alignment with specific TCFD recommendations. Section 6.2 then overviews other more generic climate-related information provided in the public domain.

6.1. Degree of Alignment with TCFD Recommendations

This section reports the degree of alignment between UK insurance and pension scheme samples with the TCFD recommended financial disclosures, both in aggregate and by type of disclosure. Our analysis is restricted to the insurance company sample only, since, to the best of our knowledge as of date of publication, none of the UK sample pension schemes has issued any publicly available trustee report beyond the initial transition year 2017-2018.²⁷

Figure 2 reports the average and standard deviation of the degree of alignment between UK insurance and pension scheme samples with all 11 TCFD disclosures.²⁸



_

²⁷ The lack of timeliness of the availability of UK pension scheme annual reports is consistent with the initial analysis undertaken by the TCFD (2018), which did not include this 'asset owner' sector, due to lack of available information.

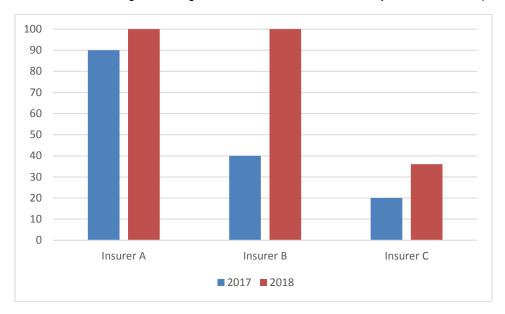
²⁸ The averages and standard deviations reported in Figure 2 is based on the total number of specific TCFD (2017) recommendations with which the annual reports are aligned. Figure 3 and the remainder of the empirical analysis reported in Section 7 are based on the percentage of the degree of alignment.

Figure 2 shows that UK sample pension scheme trustee annual reports provide a significantly greater average degree of alignment with the aggregate of the 11 TCFD recommended disclosures than equivalent UK sample insurance company annual reports. However, only 3 out of the 15 sample UK insurance companies in our sample provide any significant TCFD related disclosures in their 2017 and 2018 annual reports. Figure 3 reports the degree of alignment between climate risk reporting practices by these companies with all 11 TCFD disclosures.²⁹

²⁹ Due to the limited number of observations we have not decomposed these results to each of the four separate sub-categories of risk management, strategy, governance and performance and metrics.

Figure 3

Degree of Alignment with TCFD disclosures by Insurance Companies



Annual reports produced by only 4 of the 11 sample UK pension schemes appeared to show any significant degree of alignment with the TCFD recommended disclosures. Figure 4 reports the degree of alignment between each of these 4 UK pension schemes with all 11 TCFD disclosures.

Figure 4

Degree of Alignment with TCFD Disclosures by Pension Schemes

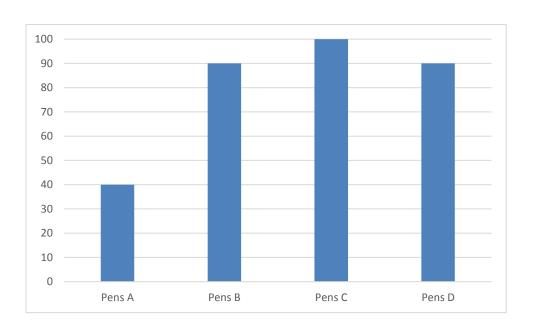


Figure 4 shows that UK sample pension scheme trustee annual reports provide a significantly greater average degree of alignment with the aggregate of the 11 TCFD recommended disclosures than equivalent UK sample insurance company annual reports.

Overall, our findings related to research question (i)(b) are equivocal. Our results were not consistent across the four dimensions of TCFD disclosures. There were increases in the degree of alignment of TCFD recommended disclosures related to risk management and metrics and targets, but not related to governance and strategic elements.

6.2. Analysis of Other Climate-Related Information

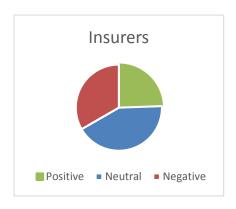
In this section, we analyse more generic disclosures provided by large UK insurance companies and pension schemes related to climate risk in order to address research question (ii). The sources for this analysis have been the publicly available Statements of Investment Principles (SIPs), actuarial valuations, and trustee report and accounts (noting this is not readily obtainable for all schemes). We have also used the written responses each scheme submitted to the HCEAC. Our analysis initially focused on the 25 largest pension schemes which responded to the inquiry. We then replicated this analysis for the 15 largest insurance companies, using publicly available annual reports, strategic reports and/or sustainability or CSR-related reports available on the corporate website.

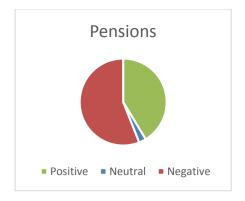
6.2.1. Insurers versus Pension Schemes

We first compare the relative percentage of total positive, neutral and negative scores of the sample insurance companies and pension schemes, based on the aggregate responses to each of the three categories of general questions outline above.

Figure 5 shows pie charts for the samples of insurance companies and pension schemes related to the two questions associated with the first 'engagement' issue.

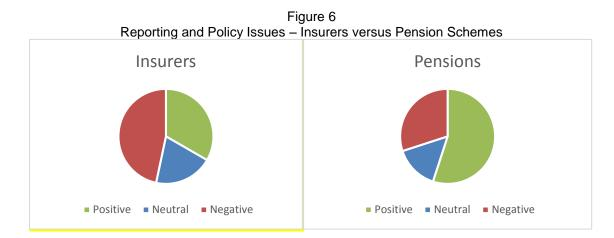
Figure 5
Engagement Issues – Insurers versus Pension Schemes





The pie charts show that insurance companies are significantly "less negative" than pension schemes in engaging with external organisations, although the proportion of insurers positively engaged is much less than pension schemes. A significant proportion of insurers are neutral in contrast with very small proportion of pension schemes which are neutral. Less than half of the pension schemes analysed signed up with external organisations. The most signed up to the Principles of Responsible Investment (PRI) and fewest signing up to the International Investors Governance Code (IIGCC). However, there is also a much higher level of neutrality on this issue for insurers (e.g. mentioning 'adherence' to relevant principles rather than being 'members' of the relevant organisations).

Figure 6 shows pie charts for the samples of insurance companies and pension schemes related to the four questions related to the second 'reporting and policy' issue.

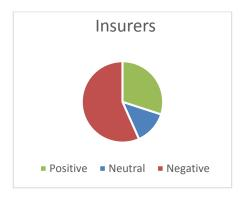


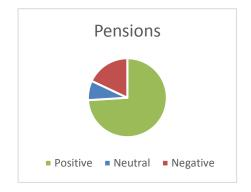
The pie charts show that UK pension schemes are more likely to take positive action on the reporting and policy issues than UK insurance companies. This result is consistent with the overall findings obtained from the analysis of more specific TCFD related disclosure alignment analysis, reported in the previous section.

Over two thirds of pension schemes maintain a responsible investment policy. The concept of SRI has been around for over 15 years so this is not a surprising result. However, only 6 pension schemes do not distinctly recognise climate change from ESG. Approximately equal numbers of pension schemes indicated that they either do or plan to align their reporting with TCFD. Some comment that they want to understand more what it involves, whereas others say climate risk is one of many risks that balance against investors' needs.

Figure 7 shows pie charts for the samples of insurance companies and pension schemes related to the four questions related to the third 'action taken' issue.

Figure 7
Action Taken Issues – Insurers versus Pension Schemes





The pie charts show that UK pension schemes disclose that they are more prepared to take positive action concerning the impact of ESG/climate risk issues on their long-term asset allocation decisions than UK insurance companies. The vast majority of pension schemes confirmed (or it was self-evident) that ESG in general had impacted their scheme's assets allocation/manager selection/stewardship. However, a little over half show climate risk specifically impacted their asset allocation/manager selection/stewardship approach. Less than half do not show it specifically impacted their approach yet.

Three of the pension schemes investigated scored 'full marks' showing the highest level of climate risk reporting and engagement within their scheme. These schemes are government or pseudo-government schemes. The schemes that score the worst were large organisations with shareholders, where there will inevitably be competing needs when allowing for climate risk may not be perceived to be a material risk in comparison to other risks facing the pension scheme.

6.2.2. Publishing versus Non-publishing Pension Schemes

Our analysis of generic climate risk reporting in the previous sub-section was based on the 15 largest UK pension schemes responding to the Parliamentary inquiry that voluntarily make their annual trustee report publicly available on-line. However, another 10 of the largest UK pension schemes which provided responses to the Parliamentary Inquiry do not publish their annual report in the public domain. We therefore undertook further analysis to compare whether the degree of engagement with climate risk in their investment decision-making is related to whether or not the 25 largest UK pension schemes that do (15 schemes) or do not (10 schemes) make their annual report available in the public domain.

Figure 8 shows the comparative means and standard deviations of the percentage of total generic disclosures that were produced by publishing (15) versus non-publishing (10) pension schemes.

Figure 8

Generic Climate Disclosures - Publishing vs Non-Publishing Pension Schemes

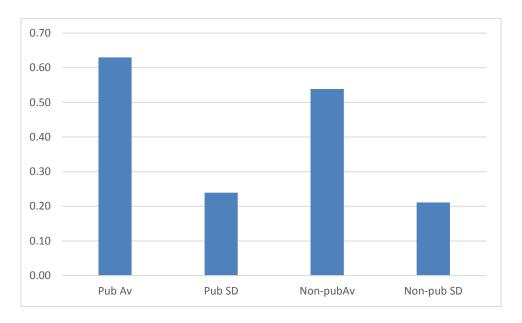


Figure 8 shows that, on average, pension schemes which voluntarily make their annual reports available in the public domain have significantly higher average percentage of total scores related to the various questions concerning engagement and reporting and policy issues than those which do not make their annual reports available in the public domain.

7. Determinants of TCFD Disclosures

This section reports the results of empirical tests which examine the main determinants of variations in both the degree of alignment with specific TCFD disclosure recommendations, and more generic climate-related disclosures, by the sample UK large insurance companies and pension schemes. Section 7.1 discusses the descriptive statistics for the main independent variables defined in Table 3. Section 7.2 then outlines the correlation analysis and reports the multivariate OLS regression test results used to test economic models (1) and (2) outlined in section 5.5. Section 7.3 briefly outlines further robustness checks that were conducted to ensure the integrity of the findings reported in section 7.2 to alternative econometric specifications.

7.1. Descriptive Statistics

Table 4 reports summary descriptive statistics for each of the main dependent and independent variables that were defined in table 3.

Table 4

Descriptive Statistics

Panel A: Insurance Companies (n = 15)

	Average	Std Deviation	Minimum	Maximum		
Dependent variables:						
DegAlign	12.93	26.06	0	100		
Engage	7.67	4.76	0	16		
Independent variables:						
		1	Ι	T		
LiabRisk	1.39	0.31	1	1.83		
InvRisk	33.04	4.49	0	67.00		
Size (billions of £)	109.83	191.56	4.9	508.60		
ROA	1.51	2.34	-2.30	7.80		
OSDirect	0.56	0.24	0	0.73		
Bustype	0.47	0.52	0	1		
Owner	0.47	0.52	0	1		

Panel B: Pension Schemes (n = 15)

	Average	Std Deviation	Minimum	Maximum	
Dependent variables:					
Dog Alica	22.00	20.20	0	100	
DegAlign	22.00	38.39		100	
Engage	12.40	3.75	5	18	
Independent variables:					
LiabRisk	0.87	0.13	0.52	1.04	
InvRisk	5.97	20.48	0.41	80	
Size (billions of £)	22.73	14.80	1.40	60	
ROA	8.72	4.83	0	18.60	
OSDirect	0.07	0.13	0	0.42	
Bustype	0.47	0.52	0	1	
Owner	0.6	0.51	0	1	

Note: Variables are defined in table 3

Table 4 shows that, while the average degree of alignment of climate-related disclosures with specific TCFD recommendations (DegAlign) is significantly higher for pension schemes than it is for the sample insurance companies, average generic climate risk related engagement (Engage) is very similar. This

may reflect the higher degree of engagement by certain public sector sponsored pension schemes, as reported in Figure 2.

The liability risk (*LiabRisk*) of the sample insurance companies is significantly higher than that of the sample pension schemes. This likely reflects the capital adequacy calculation under Solvency II, whereby insurance companies need to demonstrate that they have sufficient capital to cover their obligations. By contrast, many UK pension schemes are under-funded. Similarly, the average investment risk (*InvRisk*) of insurance companies is significantly higher than that for the sample pension schemes. This likely reflects their different risk attitude towards financial investments, as well as the well-documented 'de-leveraging' of pension scheme asset allocations in recent years, following the financial crisis.

The average size (SIZE) of the sample insurance companies is significantly higher than of the sample pension schemes. This result is likely is probably skewed by the presence of highly capitalised large publicly listed insurance companies. By contrast, the average return on assets of pension schemes is significantly higher than that of the sample insurance companies. This is most likely due to their relatively higher proportion of financial investments as a proportion of their total assets, the returns on which are measured using a consistent but more volatile fair valuation basis.

The percentage of outside directors (*OSDirect*) of the sample insurance companies is significantly higher than that of the sample pension schemes. This likely reflects the requirements of UK corporate law and the Corporate Governance Code that a significant proportion of UK company boards comprise of outside directors. By contrast, there are no requirements for UK pension schemes to appoint outside directors to their trustee boards, which typically comprise of employer and employee and/or pensioner appointed representatives.³⁰

Both of the structural control dummy variables (*BusType* and *Owner*) are similar for the sample insurance companies and pension schemes. Consequently, and notwithstanding the inconsistency in measurement bases for certain other control variables noted above, we are able to report pooled regression results in the next section.

-

³⁰ Only one sample UK pension scheme has an outside, non-affiliated trustee director. A few other pension schemes have appointed trustees elected by the Law Debenture Trust Corporation. These have been classified as 'outside' directors for the purposes of our measurement of this variable.

7.2. Bivariate Correlation and Multivariate Regression Tests

Our econometric models (1) and (2) assume a standard multivariate empirical test. Therefore, in order to meet the standard independence assumptions underlying these tests, the independent (explanatory) variables need to be independent of each other, which means that factors with strong correlation are not allowed. Otherwise, the interaction between variables will lead to spurious errors in the multivariate results due to abnormal variations of the coefficient (O'Brien, 2007). Therefore, a collinearity test is needed to assure that independence assumptions underlying OLS regression tests are not violated.

Table 5 reports the bivariate Pearson correlations between each of the independent variables.

Table 5

Pearson Correlations Between Independent Variables

Panel A: Insurance Companies (n=15)

	LiabRisk	InvRisk	LNSize	ROA	OSDirect	BusType	Owner
LiabRisk	1						
InvRisk	0.13	1					
LNSize	0.39	0.45	1				
ROA	0.05	-0.47	-0.28	1			
OSDirect	0.06	-0.18	0.28	0.44	1		
ВиѕТуре	0.10	-0.75	-0.32	0.37	-0.01	1	
Owner	0.44	0.17	0.65	-0.08	0.30	-0.07	1

Panel B: Pension Schemes (n=15)

	LiabRisk	InvRisk	LNSize	ROA	OSDirect	ВиѕТуре	Owner
LiabRisk	1						
InvRisk	-0.09	1					
LNSize	0.23	0.39	1				
ROA	-0.08	0.01	0.22	1			
OSDirect	-0.08	0.73	0.31	-0.31	1		
BusType	-0.13	0.29	-0.27	0.10	-0.08	1	
Owner	-0.50	0.22	-0.27	0.22	-0.11	0.76	1

Note: Variables are defined in Table 3

For the sample insurance companies, Panel A shows that most independent variables are not collinear at a statistically significant level, except for a negative relationship between InvRisk and BusType. This is expected, since life insurance companies typically have a significantly higher proportion of financial investments in their total assets than general insurers, due to their investment focused business model.

For the sample pension schemes, Panel B shows that only *OSDirect* and *InvRisk* are highly positively correlated. This result is not surprising either, since one would anticipate that pension schemes with a relatively high proportion of their asset allocation portfolio invested in 'risky asset classes' would seek to ensure independent board monitoring of their investment activities.

Table 6 reports the OLS regression tests of the determinants of the degree of alignment of climate-related disclosures with TCFD specific recommendations, as defined in economic model (1). We first report separate OLS regression test results for each of the sample insurance companies and pension schemes (Panels A and B). Panel C then shows pooled regression results for the combined sample.

Table 6

OLS Regression Tests – Degree of Alignment with TCFD Recommended Disclosures

Panel A: Insurance Company sample (n=15)

	Coefficient	Standard Error	T-statistic	P-value
LiabRisk	-2.73	20.12	-0.14	0.89
InvRisk	38.11	38.59	0.99	0.36
LNSize	12.61	5.26	2.40	0.05
ROA	0.41	3.01	0.14	0.90
OSDirect	-7.27	30.24	-0.24	0.82
BusType	36.58	16.90	2.16	0.05
Owner	0.52	14.35	0.04	0.97
Constant	-51.28	32.48	-1.58	0.16
Model-F statistic	2.54			
Adjusted R-squared	0.44			

Panel B: Pension Scheme sample (n=15)

	Coefficient	Standard Error	T-statistic	P-value
LiabRisk	-204.98	73.69	-2.78	0.03
InvRisk	-83.49	86.35	-0.97	0.36
LNSize	34.76	14.62	2.38	0.18
ROA	-1.10	2.30	-0.48	0.64
OSDirect	-50.32	125.65	-0.40	0.70
BusType	13.55	29.27	0.46	0.66
Owner	22.91	28.99	0.79	0.45
Constant	98.85	71.99	1.37	0.21
Model-F statistic	1.67			
Adjusted R-squared	0.25			

Panel C: Pooled sample (n=30)

	Coefficient	Standard Error	T-statistic	P-value
LiabRisk	-30.81	25.75	-1.20	0.24
InvRisk	56.04	43.48	-1.29	0.21
LNSize	17.54	5.69	3.08	0.01
ROA	0.63	1.50	0.42	0.68
OSDirect	-22.94	32.23	-0.71	0.48
BusType	26.01	13.61	1.91	0.07
Owner	2.53	13.34	0.19	0.85
Entity	-12.71	26.26	-0.48	0.63
Constant	-3.22	38.51	-0.08	0.93
Model-F statistic	1.78			
Adjusted R-squared	0.17			

Note: Variables are defined in Table 3

Overall, the OLS regression test results regarding the degree of alignment with TCFD recommended disclosures are equivocal. On the one hand, Panel A shows that, for our sample insurance companies, the main determinants of variation in the degree of alignment with TCFD recommendations is positively

related to size (*LNSize*) and the type of business (*BusType*), as their p-values are statistically significant at the 5% level (which are **highlighted**) and the coefficients are positive. By contrast, Panel B reports that, for our sample pension schemes, only the coefficient for financial risk (*LiabRisk*) is negative and statistically significant at the 5% level. When we pool the samples (Panel C), only the coefficients for *LNSize* (at the 1% level of significance) and *BusType* (at the 10% level of statistical significance).

In summary, the results of our analysis imply that information asymmetry (financial liability risk) is the main driver of TCFD alignment for sample pension schemes, consistent with our predictions. However, the results for both the sample insurance companies and the combined sample imply that variations in TCFD alignment are only consistent with an alternative reputation or political visibility explanation, as proxied by size or the reporting entity. There is also some evidence of structural variations related to the type of business. However, these results should be treated with extreme caution, since the overall F-statistic for all three models are not statistically significant. Thus, it is likely that there are either errors in variables or missing variables issues that might explain the observed cross-sectional variations.

Table 7 reports the OLS regression tests of the determinants of the extent of engagement with generic climate-related disclosure issues, as represented in economic model (2) defined in section 5.5. Panels A and B show separate OLS regression test results for each of the sample insurance companies and pension schemes, respectively. Panel C shows the pooled regression results for the combined sample.

Table 7

OLS Regression Tests – Extent of Engagement with Climate Risk Issues

Panel A: Insurance Company sample (n=15)

	Coefficient	Standard Error	T-statistic	P-value
LiabRisk	2.58	2.84	0.91	0.39
InvRisk	3.60	5.45	0.66	0.53
LNSize	0.91	0.74	1.23	0.26
ROA	-0.37	0.42	-0.89	0.40
OSDirect	8.57	4.27	2.01	0.08
BusType	1.97	2.39	0.82	0.44
Owner	2.98	2.03	1.47	0.18
Constant	-6.69	4.59	-1.46	0.19
Model-F statistic	4.91			
Adjusted R-squared	0.66			

Panel B: Pension Scheme sample (n=15)

·	Coefficient	Standard Error	T-statistic	P-value
LiabRisk	-139.36	45.31	-0.31	0.77
InvRisk	-2.38	5.31	0.45	0.67
LNSize	4.19	0.90	4.66	0.01
ROA	-0.27	0.14	-1.92	0.09

OSDirect	-8.23	7.73	-1.06	0.32
BusType	-1.64	1.80	-0.91	0.39
Owner	6.20	1.78	3.48	0.01
Constant	1.36	4.43	0.31	0.77
Model-F statistic	5.76			
Adjusted R-squared	0.70			

Panel C: Pooled sample (n=30)

	Coefficient	Standard Error	T-statistic	P-value
LiabRisk	-20.46	23.22	0.88	0.39
InvRisk	0.01	0.04	0.28	0.78
LNSize	1.76	0.51	3.44	0.01
ROA	-0.01	0.14	-0.10	0.92
OSDirect	3.79	2.91	1.31	0.21
BusType	0.50	1.23	0.41	0.69
Owner	2.86	1.20	2.38	0.03
Entity	8.03	2.37	3.39	0.01
Constant	-4.69	3.47	-1.35	0.19
Model-F statistic	9.39			
Adjusted R-squared	0.70			

Note: Variables are defined in Table 3

Similar to the test results reported in Table 6, there appear to be different determinants of the degree of engagement with climate risk reporting issues for UK insurance companies and pension schemes. Panel A shows that, for insurance companies, only the coefficient for board effectiveness (proxied by *OSDirect*) is positive and statistically significant at the 10% level. By contrast, for pension schemes, Panel B shows that the two coefficients that proxy for a reputation risk explanation (*LNSize* – at the 1% level and *ROA* – at the 10% level), as well as the coefficient for structural variable (*Owner* -at the 1% level) are both in the predicted direction and statistically significant. When we combine the two samples (Panel C), we find only positively and statistically significantly coefficients for political visibility (*LNSize*) and two structural variables (*Owner* and *Entity*).

Overall, our empirical test results reported in Table 7 related to both the pension scheme and pooled samples are consistent with our prediction in economic model (2), i.e. cross-sectional variations in the observed degree of engagement with generic climate change. However, for the insurance sample, these variations are only statistically associated with board effectiveness (as proxied by *OSDirect*). We also find that structural variables related to ownership structure and/or business type are influential. Finally, our pooled sample results also imply that pension schemes are significantly more likely to engage with climate change reporting issues than insurance companies (*Entity*). Furthermore, our empirical tests results are more statistically robust. The F-model statistics of all three regressions are statistically significant at the 1% level, and the explanatory power of the regressions (Adjusted R-Square statistic) are also significantly greater than those reported in Table 6.

7.3. Robustness Checks

The results reported in the previous section were based on the strong limiting assumptions of OLS regression models. Due to the limited sample size and strong econometric assumptions underlying this model, we therefore undertook various other specification checks on the data and conducted non-parametric tests. We also replaced the measurement of key variables with alternative specifications and dropped variables to see whether this would affect the overall results. We did not find any significant differences between the nature and significance of the econometric results reported in the previous section.

8. Analysis of Best Practice Climate Risk Disclosures

This section reports further analysis of examples of best practice disclosures. We first overview the form and content of the examples which align well with the TCFD disclosures by the only insurer A and pension scheme B which appeared to completely align with the TCFD recommended disclosures. For the purposes of analysis, we focus specifically on the risk management aspects of the TCFD recommended disclosures and those related to more generic climate risk related disclosures as illustrated by insurer B and pension scheme B.³¹

8.1. Examples of Good Practice - TCFD Recommended disclosures

Table 8 shows the extract of an example insurer's annual report concerning its TCFD disclosures related to risk management.

Table 8

Example Insurer's 2018 TCFD disclosure

Risk management

We consider climate change to be a material long-term risk to our business model, and a proximate risk, because its impacts are already being felt. To assess the impact of climate change on our business, we calculate a Climate Value-at-Risk (Climate VaR) from the model outputs for each scenario to assess the climate-related risks and opportunities over the next [X] years with the ability to look at shorter time periods....where appropriate. A range of different financial indicators are used to assess the impact on our investments and insurance liabilities. These impacts are aggregated together to determine the overall impact of climate-related risks and opportunities across all scenarios by assigning relative likelihoods or probabilities to each scenario. The Climate VaR includes the financial impact of transition risks and opportunities. In addition, it captures the financial impact of physical risks from extreme weather (e.g. flood, windstorm and wildfires) as well as the impact of rising sea levels and mean

³¹ For the purposes of discussion in this section we have anonymised all extracts to delete reference to the specific named insurer or pension scheme.

temperatures, although we recognise that the most extreme physical effects may only be felt in the second half of the century. we also recognise the growing trend in climate-related litigation and has assessed its potential exposure to litigation risks accordingly.

This example insurer's climate risk disclosure has addressed all three of the 'risk factors' identified by the PRA (2015, 2019) concerning the financial risks associated with climate change related to physical, transition and liability risk factors.

Table 9 shows the extract of an example pension scheme's annual report related to its TCFD disclosures related to risk management.

Table 9

Example Pension Scheme's 2018 TCFD disclosure

Recommended Disclosure a)

Describe the organization's processes for identifying and assessing climate-related risks.

We believe that various categories of risks, as outlined by the TCFD, pose a material financial risk, and are thus each a cause for concern.

Day-to-day management of our climate change strategy is delegated to the external Fund Managers, who operate under our policies on ESG issues. This means that the external Fund Managers take into account any climate-related risks when making their investment decisions. Our carbon footprinting also helps assess climate-related risks, including the identification of companies to engage with.

Recommended Disclosure b)

Describe the organization's processes for managing climate-related risks.

A significant pillar of our efforts to manage climate change risk is through engagement with companies, both through the external Fund Managers and in collaboration with wider industry groups such as the Institutional Investor Group on Climate Change, the Transition Pathway Initiative and the Principles for Responsible Investment. For example, through collaborative activities, we aim to participate in:

- engagement with companies to improve their approaches to climate change as well as encourage them to report on their actions for future business model scenarios;
- influencing policy makers; and
- promotion of relevant research projects in areas such as developing standardised carbon intensity measures, and investment initiatives that improve information flow and investment opportunities. Our external Fund Managers will also implement our ESG policies in their management of the portfolios.

Recommended Disclosure c)

Describe how processes for identifying, assessing, and managing climate-related risks are integrated into the organization's overall risk management.

As set out above, the external Fund Managers have our ESG policies incorporated into their Investment Management Agreements. Day-to-day management of climate change strategy is delegated to the external Fund Managers. This means that the external Fund Managers take into account any climate-related risks when making their investment decisions.

This disclosure is much more clearly formatted to align with the specific TCFD (2017) recommended disclosure categories related to risk management. This example pension schemes disclosures goes further by explicitly citing the relevant TCFD recommendations, together with its commentary of how it deals with the various issues.

8.2. Generic Climate Risk Related Engagement

In this section, we review examples of what we consider to be good practice disclosures which demonstrate how our sample insurance companies and pension schemes engage with a range of broader climate-related reporting issues (as outlined in section 5.3).

Another example insurance companies' Annual Report extract is shown below:

We remain an active member of the ClimateWise initiative, a global network of leading insurance industry organisations, and an investor signatory to the Carbon Disclosure Project. In 2018, we again participated in the Asset Owner Disclosure Project, a survey managed by ShareAction to assess the insurance sector's response to addressing climate risk, where we ranked 30th out of 80 in the Global Climate Insurance Index (an assessment of the 80 largest insurance companies globally) (2017: 31st). In 2018, we collaborated on enhancing industry climate-related disclosure practices and signed up to a pilot initiative sponsored by the United Nations Environment Programme to work on climate-change scenario modelling for portfolios across different asset classes.

This generic disclosure highlights the example insurer's relatively high level of engagement with external organisations. It is one of the few UK insurance companies which explicitly recognises its responsibilities related to both the Carbon Disclosure Project and Asset Owner Disclosure Project. It also highlights its ranking in the Global Climate Insurance Index, and its collaboration with the UNEP climate-change scenario modelling project.

An example of an equivalent generic disclosure related to this issue by our sample of pension schemes can be illustrated by reference to another example pension scheme's 2018 Annual Report.

During the year in review, we were a lead participant in two thematic engagements coordinated via partners including the Principles for Responsible Investment (PRI) and the Institutional Investor Group on Climate Change (IIGCC). One engagement theme concerns cyber security risk, and 50 companies have been engaged on the subject. The other theme is climate change, and is being coordinated by the Climate Action 100+ group of investors

This general disclosure provides insight into the relatively high level of engagement by the example pension scheme with a range of external organisations, such as PRI and the IIGCC. It also highlights its direct participation as a member of the Climate Action 100+ group of investors.

9. Conclusion

Climate risk reporting is an increasingly important public policy issue of concern to both the UK actuarial profession generally, and to actuarial professionals working for, or providing advice to, UK insurance companies and pension schemes. However, while increasing regulatory and political scrutiny has recently raised public awareness of the impact of climate change on their investment strategies, there is little prior systematic research on this issue related to these sectors.

This paper contributes to the existing literature by providing new evidence on current reporting practices by these important entities related to this issue. Our analysis is based on a conceptual framework towards environmental responsibility which delineates both formal accountability mechanisms and

informal voluntary disclosure that address both 'what matters' and 'why does it matter' dimensions of the impact of climate change. We therefore examine research questions of climate risk reporting related to both examine the implementation of specific disclosure recommendations of the TCFD in annual reports, and more generic public disclosures concerning how climate change affects the investment strategy of the largest UK insurance companies and pension schemes.

The results of our analysis concerning our first research objective (i)(a), i.e., the degree of alignment of annual reports with the 11 TCFD disclosure recommendations, show that there is only a limited degree of alignment with TCFD specified recommended disclosures contained in the most recently available UK insurers and pension scheme annual reports. Only a minority of entities, either large publicly listed insurance companies, or local government pension schemes, have disclosed all, or a majority, of TCFD recommendations. This finding is consistent with the TCFD's (2018) recent analysis of the global insurance sector.

Our analysis of the evolvement of disclosure practices over time (research question (i) (b)) is limited to the sample of insurance companies only, since none of the sample UK pension schemes published annual reports for the two years subsequent to the issue of the TCFD recommendations. Surprisingly, we found little evidence of any change in the degree of alignment of insurance company annual reports with the TCFD recommendations.

We also analysed more generic publicly available communications produced by insurance companies and pension schemes concerning research question (ii), i.e. the degree of engagement with climate-related issues. We find that over half of all sample UK insurance companies and pension schemes considered the impact of climate change on their investment strategies. Moreover, we find that climate risk specifically, as opposed to ESG issues generally is considered to be important. However, the incidence and nature of this varies considerably across different types of these entities concerning 'engagement with outside entities', 'reporting and policy' and 'action taken' issues.

We also analyse the key determinants of the degree of alignment with TCFD specific recommended disclosures related to governance, strategy, risk management and performance metrics. We find that incentives facing sample insurance companies to align their climate-related disclosures with TCFD recommendations is related to their management of reputation risk, whereas pension schemes are related to the desire to reduce information asymmetry among their stakeholders concerning this issue.

Further, consistent with a stakeholder theory explanation, find that only a minority of large, publicly listed insurance companies and large local government pension schemes are taking action to report on their actions to mitigate climate risk. We also discuss examples of best practice climate risk reporting.

These findings are subject to a number of important caveats. First, we recognise that the research methods used to score both degree of alignment with TCFD recommendations and extent of engagement with broader issues is necessarily subjective in nature. Second, we recognise that there is a lack of comparability of both climate change reporting issues between insurance companies and pension schemes given their differing types of governance and regulatory frameworks and forms of accountability relationships with their key stakeholders. Third, our empirical tests of the determinants of climate risk related disclosures is subject to the limitations of the econometric tests used, the small sample size of insurance companies and pension schemes available for analysis, and empirical variables chosen to proxy various types of financial risks and entity characteristics. Finally, we acknowledge that implementation and recognition of the full impact of TCFD recommended disclosures concerning the impact of climate change on strategy, risk management and performance measurement is still at a relatively early stage of implementation.

Further research could usefully extend and develop the preliminary analysis that we have undertaken in a number of ways. First, our analysis of climate risk reporting has mainly been restricted to a sample of large UK insurance companies and pension schemes. It would be interesting to examine how our results compare with climate risk reporting practices of similar financial entities (e.g. banks and investment trusts) and smaller entities. Second, while our analysis provides some initial evidence as to the overall incidence and nature of how these entities identify and manage climate risk, future research could provide more detailed insight as to how climate change has impacted specific governance, strategy, risk management and performance metrics. Third, while our analysis has mainly focused on the reported impact of climate change on investment strategy, further research could be conducted on how climate change may affect strategy, internal modelling, pricing approach, reserving, underwriting, credit, market risk and capital management of these entities, which may be of greater interest to actuaries working in these domains. Fourth, future research could examine (1) the value-relevance of discretionary climate risk disclosures to economic decisions made by primary stakeholder groups (e.g. investors, credit rating agencies) and (2) the disclosure effectiveness (both from a preparer's perspective in terms of the cost of implementing TCFD recommendations, and then from a user's

perspective in terms of salience and/or information overload of alternative forms of presentation) of climate risk reporting, to individual investors and/or other interested parties.

Finally, we note a significant disconnect between the regulatory expectations of insurance companies and pension schemes regarding their accountability for climate change risk. On the one hand, the PRA's expectations of insurance companies include developing and maintaining an appropriate approach to disclosure on and management of the financial risks, reflective of the distinctive elements of the financial risks from climate change. Insurance companies should look to evolve their disclosures to make these as insightful as possible, and in particular should ensure they reflect the companies' evolving understanding of the financial risks from climate change. By contrast, there is relatively little specific regulatory guidance for UK pension schemes in these areas. Furthermore, the limited guidance that does exist appears to be mostly limited in scope to investment risk related issues, whereas the liability risk implications of climate risk for pension schemes, that are potentially relevant to the roles of funding actuaries (e.g. the sensitivity of the sponsor's debt covenant to climate change risk), has received relatively little attention. This indicates that climate risk reporting needs further research and development in order to better align with both regulatory and public expectations.

Acknowledgements

We would like to thank Oscar Archer and Tracey Zalk for providing research assistance, and the IFOA for providing financial assistance for this project. We are also very grateful to Paul Meins and two anonymous reviewers for detailed comments provided on earlier versions of this paper.

References

- Amel-Zadeh, A. (2019). The Materiality of Climate Risk. *Working Paper*. Accessed from www.SSRN.Com/3295184.
- Arena, C., S. Bozzolan and G. Michelon (2015). 'Environmental Reporting: Transparency to Stakeholders or Stakeholder Manipulation? An Analysis of Disclosure Tone and the Role of the Board of Directors'. *Corporate Social Responsibility and Environmental Management* 22: 346-361.
- Australian Accounting Standards Board and the Auditing and Assurance Standards Board (2019). Climate-related and other Emerging Risk Disclosures: Assessing Financial Statement Materiality Using AASB Practice Statement 2. Sydney: AASB and AUASB.
- Bebbington, J. Larrinaga, C. and Moneva, J.M. (2008). Corporate Social Reporting and Reputation Risk Management. *Accounting, Auditing and Accountability Journal*, 21, 337-361.

- Ben-Amar, W. and P. McIlkenny. (2015). Board Effectiveness and the Voluntary Disclosure of Climate Change Information. *Business Strategy and the Environment* 24: 204-719.
- Carbon Disclosure Standards Board (2015). Framework for Reporting Environmental Information and Natural Capital.
- Clarkson, P.M., Y. Li, G.D. Richardson and F.P. Vasvari (2008) "Revisiting the Relation Between Environmental Performance and Environmental Disclosure: An Empirical Analysis Accounting, Organizations and Society 33: 303-327.
- Chartered Institute of Certified Practicing Financial Accountants (CIPFA) (2015). Code of Practice. London: CIPFA.
- Climate Disclosure Standards Board (2015). CDSB Framework for Reporting Environmental Information and Natural Capital. CDSB: London.
- Deegan, C. (2002). The Legitimising Effect of Social and Environmental Disclosures: A Theoretical Foundation. *Accounting, Auditing and Accountability Journal*, 15, 282-311.
- Department of Environment (2019). Reporting Guidelines on Key Performance indicators. London: DEFRA.
- Eccles, R.G. and M.P. Krzus (2017). An Analysis of Oil & Gas Company Disclosures from the Perspective of the Task Force on Climate-related Financial Disclosures. *Working Paper*. Accessed from www.SSRN.Com/3091232.
- Financial Reporting Council (2014). Guidance on the Strategic Report. London: FRC.
- -----(2015). Corporate Governance Codes Revisions: Guidance on Risk Management. London: FRC.
- ----- (2018). Guidance on the Strategic Report. FRC: London.
- Fombrun, C. (1996). Reputation. Realizing Value from the Corporate Image. Boston: Harvard Business Press.
- Gray, R.H. (2006). Social, Environmental and Sustainability Reporting and Organisational Value creation? Whose value? Whose creation? *Accounting, Auditing and Accountability Journal*, 19, 793-819.
- Herzig, S. and Schaltegger, S. (2006). Corporate Sustainability Reporting. An Overview. In S. Schaltegger, M. Bennett & R. Burritt (Eds.), *Sustainability Accounting and Reporting* (pp. 301-324), Berlin: Springer.
- House of Commons Environmental Audit Committee (2018). *Greening Finance: Embedding Sustainability in Financial Decision Making.* London: House of Commons.
- Institute and Faculty of Actuaries. (2015). Climate Change: Managing Risk and Uncertainty, London: IFOA.
- ----- (2018). Climate Change for Actuaries: An Introduction. London: IFOA.
- International Accounting Standards Board (2001). IAS 16 Provisions, Contingent Liabilities and Contingent Assets. London: IFRS Foundation.
- International Financial Reporting Standards Interpretation Committee (2011). IAS 37 Provisions, Contingent Liabilities and Contingent Assets Discount Rate, London: IFRS Foundation.

- Klumpes, P., A. Kumar and R Dubey (2014). Investigating Risk Reporting Practices in the Global Insurance Industry. *British Actuarial Journal* 19(3): 582-727.
- Klumpes, P., Ledlie, C., Fahey, F., Kakar, G. and S. Styles (2016). Incentives facing UK-listed Companies to Comply with the Risk Reporting Provisions of the UK Corporate Governance Code. *British Actuarial Journal* 22(2);1-27.
- Law Commission (2015). Pension Funds and Social Investment Report Nr 374. London: Law Commission.
- O'Brien, R. (2007). A Caution Regarding Rules of Thumb for Variance Inflation Factors. *Quality* & *Quantity*, 41(5), pp.673-690.
- Owen, D. and O'Dwyer, B. (2008). Corporate Social Responsibility: The Reporting and Assurance Dimension. In A. Crane, A. McWilliams, J Moon & D.S. Siegel (Eds.), *The Oxford Handbook of Corporate Social Responsibility* (pp. 384-409). New York: Oxford University Press.
- Pension Research Accounting Group (2014). Statement of Recommended Practice: Financial Reports of Pension Schemes. London: PRAG.
- Pinsent Masons (2018). Managing Climate Risk in a Changing Environment. Pinsent Masons: London.
- Prudential Regulation Authority (2015). *The Impact of Climate Change on the UK Insurance Sector.*London: Bank of England.
- -----(2019). Supervisory Statement | SS3/19 Enhancing banks' and insurers' approaches to managing the financial risks from climate change. London: Bank of England.
- Roberts, R.W. (1992). Determinants of Corporate Social Responsibility Disclosure: An Application of Stakeholder Theory. *Accounting, Organizations and Society*, 17, 595-612.
- Seekings, C. (2018). TCFD Wins Support from Financial Companies with Nearly \$100trn in Assets, *The Actuary*, 28 September 2018. Accessed from www.theactuary.com/news/2018/09/tcfd-wins-support-from-financial-companies-with-nearly-100trn-in-assets/
- Schiemann F. and Sakhel, A (2018) Carbon Disclosure, Contextual Factors, and Information Asymmetry: The Case of Physical Risk Reporting, *European Accounting Review*, 18:4, 1-28.
- Spence, C. and Gray, R.H. (2007). Social and Environmental Reporting and the Business Case. Research Report 98. London: Association of Chartered Certified Accountants.
- Task Force on Climate-Related Financial Disclosures (2017). Recommendations of the Task Force on Climate-related Financial Disclosures. London: TCFD
- ---- (2018). 2018 Status Report. London: TCFD.
- ----(2019). 2019 Status Report. London: TCFD.

Glossary of Key Terms

Acronym	Term
AODP	Asset Owners Disclosure Project
CDSB	Carbon Disclosure Standards Board
CRWP	Climate Risk Reporting Working Party
CSR	Corporate Social Responsibility
ESG	Environment Social and Governance Factors
DEFRA	UK Department of the Environment
FRC	Financial Reporting Council
HCEAC	House of Commons Environmental Audit Committee
IAS	International Accounting Standard(s)
IASB	International Accountings Standards Board
IFOA	Institute and Faculty of Actuaries
IFRS	International Financial Reporting Standard(s)
IFRIC	International Financial Reporting Interpretations Committee
IIGCC	Institutional Investor Group on Climate Change
PRA	Prudential Regulation Authority
PRI	Principles for Responsible Investments
SIP	Statement of Investment Principles
SORP	Statement of Recommended Practice
SRI	Socially responsible investment
TCFD	Taskforce on Climate Related Financial Disclosures
UKSIF	United Kingdom Social Investors Forum
UNEP FI	United Nations Environmental Program Finance Initiative

APPENDIX 1

TCFD Recommended Disclosures Related to Climate Change

Issue	Question	Recommended
		disclosure
Governance	Does the company describe the boards or a board committee's oversight of climate related risks or opportunities?	Governance (a)
	2. Does the company describe management's or a management committee's role in assessing and managing climate related risks or opportunities?	Governance (b)
Strategy	3. Does the company describe the impact of climate related risks or opportunities that the company has identified?	Strategy (a)
	4. Does the company describe the impact of climate related risks or opportunities on the organization (e.g. businesses, strategy or financial planning)?	Strategy (b)
	5. Does the company describe the resilience of its strategy, taking into consideration different climate-related scenarios, including a 2C or lower scenario?	Strategy (c)
Risk management	6. Does the company describe the organization's processes for identifying and/or assessing climate-related risks?	Risk management (a)
	7. Does the company describe the organization's processes for managing climate-related risks?	Risk management (b)
	8. Does the company describe how processes for identifying, assessing and managing climate-relate risks are integrated into the organization's overall risk management?	Risk management (c)
Metrics and targets	9. Does the company disclose the metrics it uses to assess climate related risks and opportunities?	Metrics and targets (a)
	10. Does the company disclose Scope 1 and 2, and if appropriate Scope 3 GHG emissions?	Metrics and targets (b)
	11. Does the company describe the targets it uses to manage climate-related risks or opportunities?	Metrics and targets (c)

Source: TCFD (2017).

APPENDIX 2

List of Sample UK Insurance Companies and Pension Schemes

Panel A: Insurance Companies

2 Standard Life Aberdeen plc 3 Prudential plc 4 Legal & General plc 5 LV= 6 Phoenix Life Ltd 7 BUPA Ltd 8 Old Mutual plc 9 Direct Line Insurance plc 10 NFU Mutual 11 Lloyds of London 12 Hiscox Ltd 13 Brit Insurance Ltd 14 Admiral Insurance Ltd 15 Aviva Plc Panel B: Pension Scheme 2 Electricity Supply Pension Scheme (Northern) 3 Railways Pension Scheme 4 Lloyds Bank Pension Scheme 5 BBC Pension Scheme 6 Mineworkers Pension Scheme 7 USS Pension Scheme 9 Strathclyde Pension Scheme 9 Strathclyde Pension Scheme 10 Greater Manchester Pension Fund 11 BP Pension Scheme 12 BT Pension Scheme 13 HBOS Pension Scheme 14 West Midlands Pension Scheme 15 West Yorkshire Pension Scheme	1	Royal and Sun Alliance plc
4 Legal & General pic 5 LV= 6 Phoenix Life Ltd 7 BUPA Ltd 8 Old Mutual pic 9 Direct Line Insurance plc 10 NFU Mutual 11 Lloyds of London 12 Hiscox Ltd 13 Brit Insurance Ltd 14 Admiral Insurance Ltd 15 Aviva Plc Panel B: Pension Scheme 1 HSBC Pension Scheme 2 Electricity Supply Pension Scheme (Northern) 3 Railways Pension Scheme 4 Lloyds Bank Pension Scheme 5 BBC Pension Scheme 6 Mineworkers Pension Scheme 7 USS Pension Scheme 8 BA Pension Scheme 9 Strathclyde Pension Scheme 10 Greater Manchester Pension Fund 11 BP Pension Scheme 12 BT Pension Scheme 13 HBOS Pension Scheme 14 West Midlands Pension Scheme	2	Standard Life Aberdeen plc
5 LV= 6 Phoenix Life Ltd 7 BUPA Ltd 8 Old Mutual plc 9 Direct Line Insurance plc 10 NFU Mutual 11 Lloyds of London 12 Hiscox Ltd 13 Brit Insurance Ltd 14 Admiral Insurance Ltd 15 Aviva Plc Panel B: Pension Scheme 2 Electricity Supply Pension Scheme (Northern) 3 Railways Pension Scheme 4 Lloyds Bank Pension Scheme 5 BBC Pension Scheme 6 Mineworkers Pension Scheme 7 USS Pension Scheme 8 BA Pension Scheme 9 Strathclyde Pension Scheme 10 Greater Manchester Pension Fund 11 BP Pension Scheme 12 BT Pension Scheme 13 HBOS Pension Scheme 14 West Midlands Pension Scheme	3	Prudential plc
6 Phoenix Life Ltd 7 BUPA Ltd 8 Old Mutual plc 9 Direct Line Insurance plc 10 NFU Mutual 11 Lloyds of London 12 Hiscox Ltd 13 Brit Insurance Ltd 14 Admiral Insurance Ltd 15 Aviva Plc Panel B: Pension Schemes 1 HSBC Pension Scheme 2 Electricity Supply Pension Scheme (Northern) 3 Railways Pension Scheme 4 Lloyds Bank Pension Scheme 5 BBC Pension Scheme 6 Mineworkers Pension Scheme 7 USS Pension Scheme 8 BA Pension Scheme 9 Strathclyde Pension Scheme 10 Greater Manchester Pension Fund 11 BP Pension Scheme 12 BT Pension Scheme 13 HBOS Pension Scheme	4	Legal & General plc
7 BUPA Ltd 8 Old Mutual plc 9 Direct Line Insurance plc 10 NFU Mutual 11 Lloyds of London 12 Hiscox Ltd 13 Brit Insurance Ltd 14 Admiral Insurance Ltd 15 Aviva Plc Panel B: Pension Schemes 1 HSBC Pension Scheme 2 Electricity Supply Pension Scheme (Northern) 3 Railways Pension Scheme 4 Lloyds Bank Pension Scheme 5 BBC Pension Scheme 6 Mineworkers Pension Scheme 7 USS Pension Scheme 8 BA Pension Scheme 9 Strathclyde Pension Scheme 10 Greater Manchester Pension Fund 11 BP Pension Scheme 12 BT Pension Scheme 13 HBOS Pension Scheme 14 West Midlands Pension Scheme	5	LV=
8 Old Mutual plc 9 Direct Line Insurance plc 10 NFU Mutual 11 Lloyds of London 12 Hiscox Ltd 13 Brit Insurance Ltd 14 Admiral Insurance Ltd 15 Aviva Plc Panel B: Pension Schemes 1 HSBC Pension Scheme 2 Electricity Supply Pension Scheme (Northern) 3 Railways Pension Scheme 4 Lloyds Bank Pension Scheme 5 BBC Pension Scheme 6 Mineworkers Pension Scheme 7 USS Pension Scheme 8 BA Pension Scheme 9 Strathclyde Pension Scheme 10 Greater Manchester Pension Fund 11 BP Pension Scheme 12 BT Pension Scheme 13 HBOS Pension Scheme	6	Phoenix Life Ltd
9 Direct Line Insurance plc 10 NFU Mutual 11 Lloyds of London 12 Hiscox Ltd 13 Brit Insurance Ltd 14 Admiral Insurance Ltd 15 Aviva Plc Panel B: Pension Schemes 1 HSBC Pension Scheme 2 Electricity Supply Pension Scheme (Northern) 3 Railways Pension Scheme 4 Lloyds Bank Pension Scheme 5 BBC Pension Scheme 6 Mineworkers Pension Scheme 7 USS Pension Scheme 8 BA Pension Scheme 9 Strathclyde Pension Scheme 10 Greater Manchester Pension Fund 11 BP Pension Scheme 12 BT Pension Scheme 13 HBOS Pension Scheme 14 West Midlands Pension Scheme	7	BUPA Ltd
10 NFU Mutual 11 Lloyds of London 12 Hiscox Ltd 13 Brit Insurance Ltd 14 Admiral Insurance Ltd 15 Aviva Plc Panel B: Pension Schemes 1 HSBC Pension Scheme 2 Electricity Supply Pension Scheme (Northern) 3 Railways Pension Scheme 4 Lloyds Bank Pension Scheme 5 BBC Pension Scheme 6 Mineworkers Pension Scheme 7 USS Pension Scheme 8 BA Pension Scheme 9 Strathclyde Pension Scheme 10 Greater Manchester Pension Fund 11 BP Pension Scheme 12 BT Pension Scheme 13 HBOS Pension Scheme	8	Old Mutual plc
11 Lloyds of London 12 Hiscox Ltd 13 Brit Insurance Ltd 14 Admiral Insurance Ltd 15 Aviva Plc Panel B: Pension Schemes 1 HSBC Pension Scheme 2 Electricity Supply Pension Scheme (Northern) 3 Railways Pension Scheme 4 Lloyds Bank Pension Scheme 5 BBC Pension Scheme 6 Mineworkers Pension Scheme 7 USS Pension Scheme 8 BA Pension Scheme 9 Strathclyde Pension Scheme 10 Greater Manchester Pension Fund 11 BP Pension Scheme 12 BT Pension Scheme 13 HBOS Pension Scheme	9	Direct Line Insurance plc
12 Hiscox Ltd 13 Brit Insurance Ltd 14 Admiral Insurance Ltd 15 Aviva Plc Panel B: Pension Schemes 1 HSBC Pension Scheme 2 Electricity Supply Pension Scheme (Northern) 3 Railways Pension Scheme 4 Lloyds Bank Pension Scheme 5 BBC Pension Scheme 6 Mineworkers Pension Scheme 7 USS Pension Scheme 8 BA Pension Scheme 9 Strathclyde Pension Scheme 10 Greater Manchester Pension Fund 11 BP Pension Scheme 12 BT Pension Scheme 13 HBOS Pension Scheme 14 West Midlands Pension Scheme	10	NFU Mutual
13 Brit Insurance Ltd 14 Admiral Insurance Ltd 15 Aviva Plc Panel B: Pension Schemes 1 HSBC Pension Scheme 2 Electricity Supply Pension Scheme (Northern) 3 Railways Pension Scheme 4 Lloyds Bank Pension Scheme 5 BBC Pension Scheme 6 Mineworkers Pension Scheme 7 USS Pension Scheme 8 BA Pension Scheme 9 Strathclyde Pension Scheme 10 Greater Manchester Pension Fund 11 BP Pension Scheme 12 BT Pension Scheme 13 HBOS Pension Scheme 14 West Midlands Pension Scheme	11	Lloyds of London
14 Admiral Insurance Ltd 15 Aviva Plc Panel B: Pension Schemes 1 HSBC Pension Scheme 2 Electricity Supply Pension Scheme (Northern) 3 Railways Pension Scheme 4 Lloyds Bank Pension Scheme 5 BBC Pension Scheme 6 Mineworkers Pension Scheme 7 USS Pension Scheme 8 BA Pension Scheme 9 Strathclyde Pension Scheme 10 Greater Manchester Pension Fund 11 BP Pension Scheme 12 BT Pension Scheme 13 HBOS Pension Scheme 14 West Midlands Pension Scheme	12	Hiscox Ltd
15 Aviva Plc Panel B: Pension Schemes 1 HSBC Pension Scheme 2 Electricity Supply Pension Scheme (Northern) 3 Railways Pension Scheme 4 Lloyds Bank Pension Scheme 5 BBC Pension Scheme 6 Mineworkers Pension Scheme 7 USS Pension Scheme 8 BA Pension Scheme 9 Strathclyde Pension Scheme 10 Greater Manchester Pension Fund 11 BP Pension Scheme 12 BT Pension Scheme 13 HBOS Pension Scheme 14 West Midlands Pension Scheme	13	Brit Insurance Ltd
Panel B: Pension Schemes 1 HSBC Pension Scheme 2 Electricity Supply Pension Scheme (Northern) 3 Railways Pension Scheme 4 Lloyds Bank Pension Scheme 5 BBC Pension Scheme 6 Mineworkers Pension Scheme 7 USS Pension Scheme 8 BA Pension Scheme 9 Strathclyde Pension Scheme 10 Greater Manchester Pension Fund 11 BP Pension Scheme 12 BT Pension Scheme 13 HBOS Pension Scheme 14 West Midlands Pension Scheme	14	Admiral Insurance Ltd
1 HSBC Pension Scheme 2 Electricity Supply Pension Scheme (Northern) 3 Railways Pension Scheme 4 Lloyds Bank Pension Scheme 5 BBC Pension Scheme 6 Mineworkers Pension Scheme 7 USS Pension Scheme 8 BA Pension Scheme 9 Strathclyde Pension Scheme 10 Greater Manchester Pension Fund 11 BP Pension Scheme 12 BT Pension Scheme 13 HBOS Pension Scheme 14 West Midlands Pension Scheme	15	Aviva Plc
2 Electricity Supply Pension Scheme (Northern) 3 Railways Pension Scheme 4 Lloyds Bank Pension Scheme 5 BBC Pension Scheme 6 Mineworkers Pension Scheme 7 USS Pension Scheme 8 BA Pension Scheme 9 Strathclyde Pension Scheme 10 Greater Manchester Pension Fund 11 BP Pension Scheme 12 BT Pension Scheme 13 HBOS Pension Scheme 14 West Midlands Pension Scheme	Panel	B: Pension Schemes
3 Railways Pension Scheme 4 Lloyds Bank Pension Scheme 5 BBC Pension Scheme 6 Mineworkers Pension Scheme 7 USS Pension Scheme 8 BA Pension Scheme 9 Strathclyde Pension Scheme 10 Greater Manchester Pension Fund 11 BP Pension Scheme 12 BT Pension Scheme 13 HBOS Pension Scheme 14 West Midlands Pension Scheme	1	HSBC Pension Scheme
4 Lloyds Bank Pension Scheme 5 BBC Pension Scheme 6 Mineworkers Pension Scheme 7 USS Pension Scheme 8 BA Pension Scheme 9 Strathclyde Pension Scheme 10 Greater Manchester Pension Fund 11 BP Pension Scheme 12 BT Pension Scheme 13 HBOS Pension Scheme 14 West Midlands Pension Scheme	2	Electricity Supply Pension Scheme (Northern)
5 BBC Pension Scheme 6 Mineworkers Pension Scheme 7 USS Pension Scheme 8 BA Pension Scheme 9 Strathclyde Pension Scheme 10 Greater Manchester Pension Fund 11 BP Pension Scheme 12 BT Pension Scheme 13 HBOS Pension Scheme 14 West Midlands Pension Scheme	3	Railways Pension Scheme
6 Mineworkers Pension Scheme 7 USS Pension Scheme 8 BA Pension Scheme 9 Strathclyde Pension Scheme 10 Greater Manchester Pension Fund 11 BP Pension Scheme 12 BT Pension Scheme 13 HBOS Pension Scheme 14 West Midlands Pension Scheme	4	Lloyds Bank Pension Scheme
7 USS Pension Scheme 8 BA Pension Scheme 9 Strathclyde Pension Scheme 10 Greater Manchester Pension Fund 11 BP Pension Scheme 12 BT Pension Scheme 13 HBOS Pension Scheme 14 West Midlands Pension Scheme	5	BBC Pension Scheme
8 BA Pension Scheme 9 Strathclyde Pension Scheme 10 Greater Manchester Pension Fund 11 BP Pension Scheme 12 BT Pension Scheme 13 HBOS Pension Scheme 14 West Midlands Pension Scheme	6	Mineworkers Pension Scheme
9 Strathclyde Pension Scheme 10 Greater Manchester Pension Fund 11 BP Pension Scheme 12 BT Pension Scheme 13 HBOS Pension Scheme 14 West Midlands Pension Scheme	7	USS Pension Scheme
10 Greater Manchester Pension Fund 11 BP Pension Scheme 12 BT Pension Scheme 13 HBOS Pension Scheme 14 West Midlands Pension Scheme	8	BA Pension Scheme
11 BP Pension Scheme 12 BT Pension Scheme 13 HBOS Pension Scheme 14 West Midlands Pension Scheme	9	Strathclyde Pension Scheme
12 BT Pension Scheme 13 HBOS Pension Scheme 14 West Midlands Pension Scheme	10	Greater Manchester Pension Fund
13 HBOS Pension Scheme 14 West Midlands Pension Scheme	11	BP Pension Scheme
14 West Midlands Pension Scheme	12	BT Pension Scheme
	13	HBOS Pension Scheme
15 West Yorkshire Pension Scheme	14	West Midlands Pension Scheme
	15	West Yorkshire Pension Scheme



London

 7^{th} Floor \cdot Holborn Gate \cdot 326-330 High Holborn \cdot London \cdot WC1V 7PP Tel: +44 (0) 20 7632 2100 \cdot Fax: +44 (0) 20 7632 2111

Edinburgh

Level 2 · Exchange Crescent 7 Conference Square · Edinburgh · EH3 8RA Tel: +44 (0) 131 240 1300 · Fax +44 (0) 131 240 1311

Oxford

1st Floor · Park Central · 40/41 Park End Street · Oxford · OX1 1JD Tel: +44 (0) 1865 268 200 · Fax: +44 (0) 1865 268 211

Hong Kong

2202 Tower Two · Lippo Centre · 89 Queensway · Hong Kong Tel: +852 2147 9418 · Fax: +852 2147 2497

Beijing

Level 14 · China World Office · No.1, Jianwai Avenue · Beijing · China 100004 Tel: +86 (10) 6535 0248

Singapore

163 Tras Street \cdot #07-05 Lian Huat Building \cdot Singapore 079024 Tel: +65 6717 2955

www.actuaries.org.uk

© 2019 Institute and Faculty of Actuaries